# LAURENS CENTRAL SCHOOL DISTRICT


# **FINANCIAL STATEMENTS**

June 30, 2021

# LAURENS CENTRAL SCHOOL DISTRICT

# **Table of Contents**

Independent Auditor's Report	1 - 2
MANAGEMENT'S DISCUSSION AND ANALYSIS	3 - 14
DISTRICT-WIDE FINANCIAL STATEMENTS	
Statement of Net Position	16
Statement of Activities and Changes in Net Position	17
FUND FINANCIAL STATEMENTS	
Balance Sheet - Governmental Funds	18
Reconciliation of Governmental Funds Balance Sheet to the Statement of Net Position	19
Statement of Revenues, Expenditures and Changes in Fund Balances - Governmental Funds	20
Reconciliation of Governmental Funds Statement of Revenues, Expenditures, and Changes in	
Fund Balances to the Statement of Activities	21
Statement of Fiduciary Net Position and Statement of Changes in Fiduciary Net Position	22
Notes to the Financial Statement	23 - 50
REQUIRED SUPPLEMENTARY INFORMATION	
Schedule of Revenues, Expenditures and Changes in Fund Balance -	
Budget (non-GAAP basis) and Actual - General Fund	52 - 53
Change in Total OPEB Liability and Related Ratios	54
Schedule of District's Proportionate Share of Net Pension Liability	55
Schedule of District's Contributions	56
SUPPLEMENTARY INFORMATION	
Schedule of Changes from Adopted Budget to Final Budget and the Real Property	
Tax Limit - General Fund	58
Schedule of Capital Projects Fund - Project Expenditures and Financing Resources	59
Invested in Capital Assets, Net of Related Debt	60
Report on Internal Control over Financial Reporting and on Compliance and	
Other Matters Based on an Audit of Financial Statements Performed in	
Accordance with Government Auditing Standards	62 - 63
EXTRACLASSROOM ACTIVITY FUNDS	
Independent Auditors' Report	65 - 66
Statement of Assets and Liabilities Arising from Cash Transactions	67
Statement of Revenues Collected and Expenses Paid	68
Notes to the Financial Statement	69



43 S Broad Street Norwich, New York 13815 (607) 334-3838 voice (607) 441-1101 fax www.Cwynar.com

# **Independent Auditors' Report**

To the Board of Education Laurens Central School District Laurens, NY

# **Report on the Financial Statements**

We have audited the accompanying financial statements of the governmental activities, each major fund, and the aggregate remaining fund information of Laurens Central School District, as of and for the year ended June 30, 2021, and the related notes to the financial statements, which collectively comprise the District's basic financial statements as listed in the table of contents.

# Management's Responsibility for the Financial Statements

Laurens Central School District's management is responsible for the preparation and fair presentation of these financial statements in accordance with accounting principles generally accepted in the United States of America; this includes the design, implementation, and maintenance of internal control relevant to the preparation and fair presentation of financial statements that are free from material misstatement, whether due to fraud or error.

#### Auditor's Responsibility

Our responsibility is to express opinions on these financial statements based on our audit. We conducted our audit in accordance with auditing standards generally accepted in the United States of America and the standards applicable to financial audits contained in Government Auditing Standards, issued by the Comptroller General of the United States. Those standards require that we plan and perform the audit to obtain reasonable assurance about whether the financial statements are free from material misstatement.

An audit involves performing procedures to obtain audit evidence about the amounts and disclosures in the financial statements. The procedures selected depend on the auditor's judgment, including the assessment of the risks of material misstatement of the financial statements, whether due to fraud or error. In making those risk assessments, the auditor considers internal control relevant to the entity's preparation and fair presentation of the financial statements in order to design audit procedures that are appropriate in the circumstances, but not for the purpose of expressing an opinion on the effectiveness of the entity's internal control. Accordingly, we express no such opinion. An audit also includes evaluating the appropriateness of accounting policies used and the reasonableness of significant accounting estimates made by management, as well as evaluating the overall presentation of the financial statements.

We believe that the audit evidence we have obtained is sufficient and appropriate to provide a basis for our audit opinions.

#### **Opinions**

In our opinion, the financial statements referred to above present fairly, in all material respects, the respective financial position of the governmental activities, each major fund, and the aggregate remaining fund information of the Laurens Central School District, as of June 30, 2021, and the respective changes in financial position for the year then ended in accordance with accounting principles generally accepted in the United States of America.

# Emphasis of Matter Regarding Change in Accounting Principle

During the year ended June 30, 2021, the District adopted the provisions of Governmental Accounting Standards Board Statement (GASB) No. 84, *Fiduciary Activities*. As a result of the implementation of this standard, the District reported a restatement for a change in accounting principle (see Note 16). Our auditors' opinion was not modified with respect to the restatement.

#### Other Matters

# Required Supplementary Information

Accounting principles generally accepted in the United States of America require that the management's discussion and analysis, pages 3 - 14, and budgetary comparison information on pages 52-53, schedule of change in total OPEB liability and related ratios on page 54, and schedule of district's proportionate share of net pension liability and district's contributions on pages 55-56 be presented to supplement the basic financial statements. Such information, although not a part of the basic financial statements, is required by the Governmental Accounting Standards Board, who considers it to be an essential part of financial reporting for placing the basic financial statements in an appropriate operational, economic, or historical context. We have applied certain limited procedures to the required supplementary information in accordance with auditing standards generally accepted in the United States of America, which consisted of inquiries of management about the methods of preparing the information and comparing the information for consistency with management's responses to our inquiries, the basic financial statements, and other knowledge we obtained during our audit of the basic financial statements. We do not express an opinion or provide any assurance on the information because the limited procedures do not provide us with sufficient evidence to express an opinion or provide any assurance.

#### Other Information

Our audit was conducted for the purpose of forming opinions on the financial statements that collectively comprise the Laurens Central School District's basic financial statements. The supplementary schedules are presented for purposes of additional analysis and are not a required part of the basic financial statements.

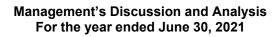
The supplementary information schedules on pages 58-60 have not been subjected to the auditing procedures applied in the audit of the basic financial statements and, accordingly, we do not express an opinion or provide any assurance on them.

# Other Reporting Required by Government Auditing Standards

In accordance with *Government Auditing Standards*, we have also issued our report dated October 29, 2021, on our consideration of the Laurens Central School District's internal control over financial reporting and on our tests of its compliance with certain provisions of laws, regulations, contracts, and grant agreements and other matters. The purpose of that report is to describe the scope of our testing of internal control over financial reporting and compliance and the results of that testing, and not to provide an opinion on internal control over financial reporting or on compliance. That report is an integral part of an audit performed in accordance with *Government Auditing Standards* in considering Laurens Central School District's internal control over financial reporting and compliance.

October 29, 2021 Norwich, NY

Curynar, Farran & Locker, CPA.



**Management's Discussion and Analysis** 

# Management's Discussion and Analysis For the year ended June 30, 2021

The following is a discussion and analysis of the School District's financial performance for the fiscal year ended June 30, 2021. The section is a summary of the School District's financial activities based on currently known facts, decisions, or conditions. It is also based on both the government-wide and fund-based financial statements. The results of the current year are discussed in comparison with the prior year, with an emphasis placed on the current year. This section is only an introduction and should be read in conjunction with the School District's financial statements, which immediately follow this section.

#### **FINANCIAL HIGHLIGHTS**

As the fiscal year came to a close, the district ended the year with an increase in general fund balance of \$616,175. Total fund balance increased \$643,539 with all funds except capital projects reporting a positive fund balance. The district will use the surplus to help offset future state aid cuts. Revenues came in slightly over budget while expenditures stayed under budget affording the district the ability to improve fund balance while keeping the budget the same level in the following year.

#### **OVERVIEW OF THE FINANCIAL STATEMENTS**

This annual report consists of three parts: MD&A (this section), the basic financial statements, and required supplementary information. The basic financial statements include two kinds of statements that present different views of the School District:

- The first two statements are *district-wide* financial statements that provide both *short-term* and *long-term* information about the School District's *overall* financial status.
- The remaining statements are *fund financial statements* that focus on *individual parts* of the School District, reporting the School District's operations in *more detail* than the district-wide statements. The fund financial statements concentrate on the School District's most significant funds with all other non-major funds listed in total in one column.
- The *governmental funds statements* tell how basic services such as regular and special education were financed in the *short term* as well as what remains for future spending.
- *Fiduciary funds* statements provide information about the financial relationships in which the School District acts solely as a *trustee* or *agent* for the benefit of others.

The financial statements also include notes that explain some of the information in the statements and provide more detailed data. The statements are followed by a section of required supplementary information that further explains and supports the financial statements with a comparison of the District's budget for the year.

# Management's Discussion and Analysis For the year ended June 30, 2021

The table summarizes the major features of the School District's financial statements, including the portion of the School District's activities they cover and the types of information they contain. The remainder of this overview section of MD&A highlights the structure and contents of each of the statements.

Major Features of the District-Wide and Fund Financial Statements

Major Features of the District-Wide and Fund Financial Statements  Fund Financial Statements										
	District-Wide	Governmental Funds	Fiduciary Funds							
Scope	Entire District (except fiduciary funds)									
Required financial statements	Statement of net position     Statement of activities	Balance sheet     Statement of revenues, expenditures, and changes in fund balances	Statement of fiduciary net position     Statement of changes in fiduciary net position							
Accounting basis and measurement focus	Accrual accounting and economic resources focus	Modified accrual accounting and current financial focus	Accrual accounting and economic resources focus							
Type of asset/deferred outflows of resources/liability/deferred inflows of resources information	All assets, deferred outflows of resources, liabilities, and deferred inflows of resources both financial and capital, short-term and long-term	Generally, assets and deferred outflows of resources expected to be used up and liabilities and deferred inflows of resources that come due or available during the year or soon thereafter; no capital assets or long-term liabilities included	All assets, deferred outflows of resources (if any), liabilities, and deferred inflows of resources (if any) both short-term and long-term; funds do not currently contain capital assets, although they can							
Type of inflow/out flow information	All revenues and expenses during year, regardless of when cash is received or paid	Revenues for which cash is received during or soon after the end of the year; expenditures when goods or services have been received and the related liability is due and payable	All additions and deductions during the year, regardless of when cash is received or paid							

# Management's Discussion and Analysis For the year ended June 30, 2021

# **District-wide Financial Statements**

The district-wide statements report information about the School District as a whole using accounting methods similar to those used by private-sector companies. The statement of net position includes all of the School District's assets, deferred outflows of resources, liabilities and deferred inflows of resources. All of the current year's revenues and expenses are accounted for in the statement of activities regardless of when cash is received or paid.

The two district-wide statements report the School District's net position and how it has changed. Net position - the difference between the School District's assets and deferred outflows of resources and the School District's liabilities and deferred inflows of resources - is one way to measure the School District's financial health or *position*.

- Over time, increases or decreases in the School District's net position are an indicator of whether its financial position is improving or deteriorating, respectively.
- To assess the School District's overall health, you need to consider additional nonfinancial factors such as changes in the School District's property tax base and the condition of school buildings and other facilities.

In the district-wide financial statements, the School District's activities are shown as *Governmental activities*. Most of the School District's basic services are included here, such as regular and special education, transportation, and administration. Property taxes and State formula aid finance most of these activities.

#### **Fund Financial Statements**

The fund financial statements provide more detailed information about the School District's funds, focusing on its most significant or "major" funds - not the School District as a whole. Funds are accounting devices the School District uses to keep track of specific sources of funding and spending on particular programs:

- Some funds are required by State law and by bond covenants.
- The School District establishes other funds to control and to manage money for particular purposes (such as repaying its long-term debts) or to show that it is properly using certain revenues (such as Federal grants).

#### The District has two kinds of funds:

- Governmental Funds: Most of the School District's basic services are included in governmental funds, which generally focus on (1) how cash and other financial assets that can readily be converted to cash flow in and out and (2) the balances left at year end that are available for spending. Consequently, the governmental funds statements provide a detailed short-term view that helps you determine whether there are more or fewer financial resources that can be spent in the near future to finance the School District's programs. Because this information does not encompass the additional long-term focus of the district-wide statements, additional information at the bottom of the governmental funds statements or in schedules immediately following the balance sheet and revenues and expenditures statement explains the relationship (or differences) between them.
- Fiduciary Funds: The School District is the trustee, or fiduciary, for assets that belong to others, such as the scholarship fund and the student activities funds. The School District is responsible for ensuring that the assets reported in these funds are used only for their intended purposes and by those to whom the assets belong. The School District excludes these activities from the district-wide financial statements because it cannot use these assets to finance its operations.

# Management's Discussion and Analysis For the year ended June 30, 2021

#### FINANCIAL ANALYSIS OF THE SCHOOL DISTRICT AS A WHOLE

# **Condensed Statement of Net Position (in Thousands)**

	Governmental Activities								
	;	and Total So	Percent						
		2020		2021	Change				
Assets & Deferred Outflows		_			_				
Current and Other Assets	\$	5,939	\$	6,230	4.9%				
Capital Assets		20,487		20,027	-2.2%				
Deferred Outflows of Resources		2,822		3,129	10.9%				
		29,248	•	29,386	0.5%				
Liabilities & Defered Inflows									
Current Liabilities		492		429	-12.8%				
Long-Term Liabilities		15,341		13,883	-9.5%				
Deferred Inflows of Resources		614		1,348	119.5%				
		16,447		15,660	-4.8%				
Net Position									
Invested in Capital Assets,									
Net of Related Debt		9,570		10,248	7.1%				
Restricted		3,474		4,177	20.2%				
Unrestricted		(243)		(699)	187.7%				
Total Net Position	\$	12,801	\$	13,726	7.2%				

### **Analysis of Net Position**

Net Position may serve as a useful indicator of the district's financial position. At the end of fiscal year 2021, the District's total assets exceeded liabilities by \$13.7 million.

The largest portion of the Net Position reflects the District's \$10.2 million investment in capital assets. This is approximately 75% of the District's Net Position, this is an increase of \$678 thousand from the prior year. Since the district uses capital assets to provide services, they are not available for future spending. Further, the resources required to pay this debt must come from other sources since the capital assets themselves cannot be liquidated to pay that liability.

Long-term bonds payable decreased by \$1.1 million.

The district records an obligation to pay long-term post employment benefit to comply with accounting standards, however the policy of the State of New York to not allow the district to fund the obligation. The current year increase is \$262 thousand, the total OPEB liability recorded on the statement of Net Position is \$3.25 million. The net impact of changes in net pension liability, deferred outflows and inflows from the actuarial calculation in accordance with GASB 68 was a \$215 thousand decrease in net position.

# Management's Discussion and Analysis For the year ended June 30, 2021

# Condensed Changes in Net Position from Operating Results (in Thousands)

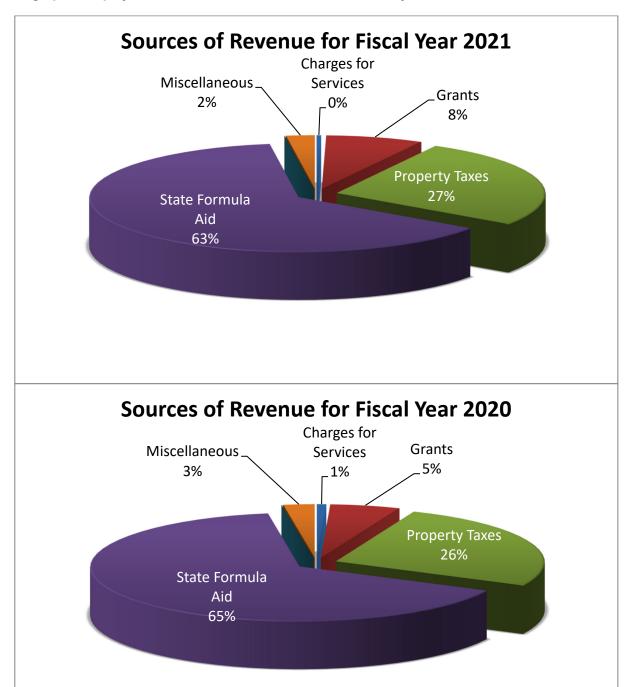
# Governmental Activities and Total School District

	2020	2021	Change
Revenues			
Program Revenues			
Charges for Services	\$ 77	\$ 36	-53.2%
Grants	576	787	36.6%
General Revenues			
Property Taxes and tax items	2,791	2,789	-0.1%
State Formula Aids	6,943	6,568	-5.4%
Interest Earnings	47	2	-95.7%
Miscellanous	212	229	8.0%
Total Revenue	10,646	10,411	-2.2%
Expenses			
General Support	1,721	1,715	-0.3%
Instruction	6,032	6,164	2.2%
Pupil Transportation	764	627	-17.9%
Community Service	4	4	0.0%
Depreciation	525	533	1.5%
Debt Service	362	324	-10.5%
School Lunch Program	300	212	-29.3%
Total Expenses	9,708	9,579	-1.3%
Change in Net Position	\$ 938	\$ 832	

# **Analysis of Changes in Net Position**

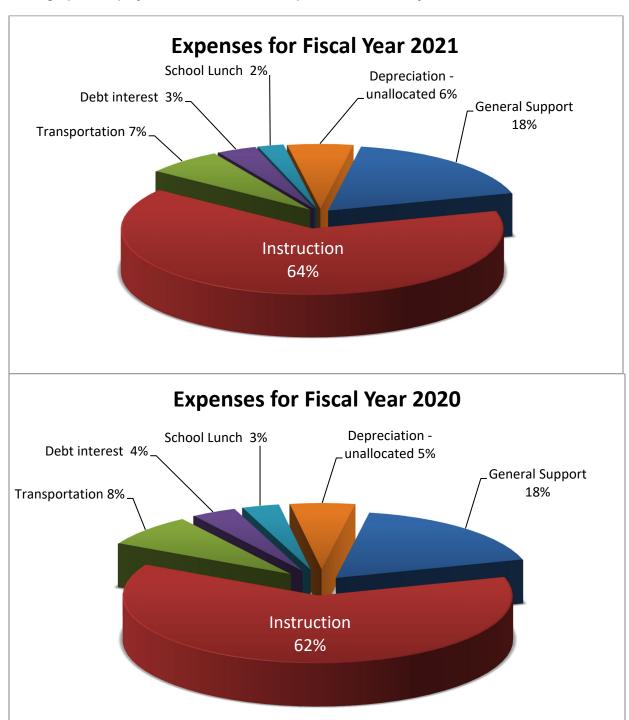
The District's total Net Position increased by \$832 thousand during 2021. The most significant expense for the district was in providing for instuctional services. Instructional expenditures increased 2.2% mainly due to the increase in the employee benefits. Pupil transportation decreased by 17.9% due to decreases in salaries and benefits. State aid revenues decreased 5.4% due to basic formula aid adjustments by the state.

A graphic display of the distribution of revenues for the two years as follows:



# Management's Discussion and Analysis For the year ended June 30, 2021

A graphic display of the distribution of expenses for the two years as follows:



# Management's Discussion and Analysis For the year ended June 30, 2021

# FINANCIAL ANALYSIS OF THE DISTRICT'S FUNDS

At June 30, 2021, the District governmental funds reported a combined fund balance of \$5.8 million, which is an increase of \$736 thousand from the prior year. A summary of the change in fund balance is as follows:

					ncrease
General Fund		2020	 2021	(D	ecrease)
Restricted for:		<b>-</b> 0.400		•	(0.4.0==)
Workers compensation		78,433	\$ 53,458	\$	(24,975)
Unemployment		125,154	125,194		40
Retirement contributions - ERS		109,249	88,638		(20,611)
Retirement contributions - TRS		47,674	43,323		(4,351)
Tax Certiorari		101,324	78,671		(22,653)
Employee benefit accrued liability		444,154	444,154		-
Capital	1,	680,499	2,314,048		633,549
Repairs		386,968	387,089		121
Student deposits	\$	-	92,310		92,310
Assigned to:					
Encumbrances		10,685	22,151		11,466
Subsequent year's expenditures		275,000	288,382		13,382
Unassigned	1,	263,493	1,293,699		30,206
ŭ		522,633	5,231,117		708,484
Special Aid Fund			<u> </u>		
Restricted for:					
Grants		137,551	186,993		49,442
		137,551	 186,993		49,442
School Lunch Fund		,	· · · · · ·		
Nonspendable:					
Inventory		5,330	3,865		(1,465)
Assigned (unassigned)		44,145	37,353		(6,792)
3 ( 3 /	•	49,475	41,218		(8,257)
Library Fund		,	,		(0,-01)
Assigned (unassigned)		21,515	21,371		144
		21,515	 21,371		144
Debt Service Fund			 		
Restricted for:					
Debt		362,786	362,891		105
2001		362,786	 362,891		105
Capital Projects Fund		002,700	 002,001	-	100
Restricted for:					
Unassigned		(22,986)	(36,768)		(13,782)
Shassighted		(22,986)	 (36,768)	-	(13,782)
		(22,500)	 (30,700)		(10,702)
Total Fund Balance	\$ 5,	070,974	\$ 5,806,822	\$	736,136

Combined increases of \$653 thousand to the general fund restricted fund balances during the year ended June 30, 2021, includes \$633 thousand added to the capital reserve for bus purchases.

# Management's Discussion and Analysis For the year ended June 30, 2021

# Change in General Fund's Unassigned Fund Balance

Opening, Unassigned Fund Balance	\$ 1,263,493
Revenues	9,766,159
Expenditures	(9,026,706)
Other financing sources	-
Other financing uses	(123,278)
Net (increase) decrease in Restricted Funds	(653,430)
Net (increase) decrease in Nonspendable Funds	-
Net (increase) decrease in Assigned Funds	(24,848)
Other changes in fund balance	92,309
Closing, Unassigned Fund Balance	\$ 1,293,699

The opening unassigned fund balance is the portion of the District's June 30, 2020 carryover funds that were not specifically identified to a budget category. This was 12.4 percent of the District's approved 2020-21 operating budget.

Based on the summary of changes shown above, the District will begin the 2021-22 fiscal year with an unassigned fund balance of \$1.29 million or 12.6 percent of the 2021-22 approved operating budget.

# **GENERAL FUND BUDGETARY HIGHLIGHTS**

The District tries to balance the needs of our students with that of our taxpayers. For the 2020-21 fiscal year, the District had no tax increase and taxes collected agreed to budgeted levels. The primary reason total revenues came in under budget was less than anticipated state aid.

Actual expenditures came in approximately \$1.4 million less than the final budget for 2020-21. Increases in special education expenditures were \$321 thousand less than anticipated. Transportation costs were \$223 thousand less than budgeted while central services were \$196 thousand less than expected.

# Management's Discussion and Analysis For the year ended June 30, 2021

#### CAPITAL ASSETS AND DEBT ADMINISTRATION

# **Capital Assets**

At June 30, 2021, the District had invested \$20 million in a broad range of capital assets, including land, land improvements, buildings, furniture, equipment and vehicles. Depreciation expense for the year was \$750 thousand. The following schedule is the net value of these assets, which includes additions, deletions and depreciation. Additional detail information is included in *Note* 6 to the financial statement.

# Capital Assets (Net of Depreciation) (In Thousands)

		overnmen	Total				
	and Total School District Percentage						
		2020		2021	Change		
Land	\$	47	\$	47	0.0%		
Outdoor improvements		65		58	-10.8%		
Buildings and improvements		19,298		18,765	-2.8%		
Furniture, equipment and vehicles		1,067		1,061	-0.6%		
Construction in progress		11		95	763.6%		
	\$	20,488	\$	20,026	-2.3%		

#### **Debt Administration**

The District has outstanding debt in serial bonds of \$9.7 million. Additional detail information is included in *Note 8* to the financial statement.

# **Outstanding Long Term Debt (In Thousands)**

	Total Scho	ool D	istrict	
	2020		2021	Change
General Obligation Bonds, net	\$ 10,860	\$	9,720	-10.5%
Unamortized Bond Premiums	436		364	-16.5%
Compensated Absences	112		91	-18.8%
Termination Benefits Payable	43		42	-2.3%
Other Post Employment Benefits	2,992		3,255	8.8%
Net Pension Liability - Proportionate Share	898		411	-54.2%
Total	\$ 15,341	\$	13,883	-9.5%

Total long-term debt includes all bonds and installment loans. The District has paid \$1.1 million in principal on its outstanding serial bonds. The constitutional debt limit allows the District to have outstanding debt equal to or less than 5 percent of the full value on the most recent tax roll. At June 30, 2021 the outstanding debt of the District represented approximately56 percent the debt limit. Other debt represents bond premiums and accrued liabilities related to payroll and employee benefits.

# Management's Discussion and Analysis For the year ended June 30, 2021

#### **FACTORS BEARING ON THE DISTRICT'S FUTURE**

The School District has consistently made every effort to stay under the Property Tax Cap, which allows residents to receive the Property Tax Credit.

The School District will attempt to fund reserves to adequate levels in preparation of years to come.

The School District will continue to seek alternative sources of funding in order to offset the exhaustion of various Federal and State funding.

#### REQUESTS FOR INFORMATION

This financial report is designed to provide the Laurens Central School District's citizens, taxpayers, customers, investors, and creditors with a general overview of the Laurens Central School District's finances and to demonstrate the District's accountability for the money it receives. If you have questions about this report or need additional financial information, please contact:

Treasurer Laurens Central School District 55 Main Street PO Box 301 Laurens, Laurens 13796



# Laurens Central School District Statement of Net Position June 30, 2021

ASSETS	
Cash	
Unrestricted	\$ 992,238
Restricted	4,176,769
Receivables	
Accounts receivable	2,048
State and federal aid	510,684
Due from fiduciary funds	417,269
Due from other governments	120,615
Inventories	3,865
Bond issuance costs - prepaid insurance	6,430
Capital assets:	
Not being depreciated	142,247
Being depreciated, net of accumulated depreciation	19,884,414
Total Assets	26,256,579
DEFERRED OUTFLOW OF RESOURCES	770 404
OPEB Pensions	770,181
Defeasance Loss	2,060,164 298,908
Total Deferred Outflows of Resources	3,129,253
LIABILITIES	3,129,233
Payables	
Accounts payable	61,735
Accrued liabilities	51,976
Accrued interest	12,176
Due to fiduciary funds	4,548
Due to other governments	1,330
Unearned revenues	4,000
Overpayments and collections in advance	8,520
Long-term liabilities	0,020
Due and payable within one year	
Due to teachers' retirement system	239,312
Due to employees' retirement system	45,244
Bonds payable, net	1,175,000
Due and payable after one year	., ,
Bonds payable, net	8,545,000
Unamortized bond premiums	363,814
Compensated absences payable	91,285
Termination benefits payable	42,000
Other postemployment benefits payable	3,255,242
Net pension liability - proportionate share	410,619
Total Liabilities	14,311,801
DEFERRED INFLOWS OF RESOURCES	· · · · · · · · · · · · · · · · · · ·
Pensions	1,161,104
OPEB	186,766
Total Deferred Inflows of Resources	1,347,870
NET POSITION	
Net investment in capital assets	10,248,185
Restricted	4,176,769
Unrestricted (deficit)	(698,793)
Total Net Position	\$ 13,726,161

# Laurens Central School District Statement of Net Activities and Changes in Net Position For the year ended June 30, 2021

	6,164,096		Program Charges for Services		enues Operating Grants	R (	et (Expense) evenue and Changes in let Position
FUNCTIONS/PROGRAMS General support Instruction Pupil transportation Community service Debt service - interest Depreciation - unallocated Food service Total Functions and Programs	\$	1,713,539 6,164,096 627,214 4,188 324,134 533,488 211,905 9,578,564	\$	12,212 3,972 - - 20,054 36,238	\$ 514,888 85,663 - - 186,474 787,025	\$	(1,713,539) (5,636,996) (537,579) (4,188) (324,134) (533,488) (5,377) (8,755,301)
GENERAL REVENUES Real property taxes Other tax items Use of money and property Sale of property and compensation for loss State sources Miscellaneous						\$	2,374,454 414,458 2,263 (3,050) 6,568,429 231,677
Total General Revenues Change in Net Position Total Net Position - Beginning of year Restatement - GASB 84 Total Net Position - End of year							9,588,231 832,930 12,800,922 92,309 13,726,161

# Laurens Central School District Balance Sheet – Governmental Funds June 30, 2021

	General		;	Special Aid	School Food Service		Library		Debt Service			Capital Projects		Total vernmental Funds	
ASSETS															
Cash															
Unrestricted	\$	736,645	\$	-	\$	61,660	\$	21,151	\$	-	\$	172,782	\$	992,238	
Restricted		4,013,421		163,348		-		-		-		-		4,176,769	
Receivables															
Accounts receivable		1,319		-		729		-		-		-		2,048	
State and federal aid		333,420		138,751		38,513		-		-		-		510,684	
Due from other funds		1,025,124		122,102		-		220		362,891		-		1,510,337	
Due from fiduciary funds		417,269		-		-		-		-		-		417,269	
Due from other governments		120,615		-		-		-		-		-		120,615	
Inventories		-		_		3,865		_		-		-		3,865	
Total Assets	\$	6,647,813	\$	424,201	\$	104,767	\$	21,371	\$	362,891	\$	172,782	\$	7,733,825	
LIABILITIES	_										_				
Payables															
Accounts payable	\$	54,750	\$	18	\$	1,007	\$	_	\$	_	\$	5,961	\$	61,736	
Accrued liabilities	,	48,612	•	3,333	•	31	•	_	,	_	•	-	•	51,976	
Due to other funds		1,020,144		229,857		56,747		_		_		203,589		1,510,337	
Due to fiduciary funds		4,548				-				_		-		4,548	
Due to other governments		880		_		450		_		_		_		1,330	
Due to Teachers' Retirement System		239,312				-		_		_		_		239,312	
Due to Employees' Retirement System		45,244		_		_		_		_		_		45,244	
Unearned Credits		70,277												70,277	
Unearned revenues		_		4,000		_		_		_		_		4,000	
Overpayments and collections in advance		3,206		-		5,314		_		_		_		8,520	
Total Liabilities	_	1,416,696		237,208		63,549		_		_		209,550		1,927,003	
DEFERRED INFLOWS OF RESOURCES	_	.,,	_				_		_					.,02.,000	
Revenue not earned due to time restrictions		_		_		_		_		_		_		_	
Total Deferred Inflows of Resources			_				_		_	_	_				
FUND BALANCES			_				_		_		_				
Nonspendable		_		_		3,865		_		_		_		3,865	
Restricted		3,626,885		186,993		5,005		_		362,891		_		4,176,769	
Assigned		0,020,000		100,555						302,031				4,170,703	
Appropriated		288,382		_		_		_		_		_		288,382	
Unappropriated		22,151		_		37,353		21,371		_		_		80,875	
Unassigned		1,293,699		-		-		21,011		-		(36,768)		1,256,931	
Total Fund Balances	_	5,231,117	_	186,993	_	41,218		21,371	_	362,891		(36,768)		5,806,822	
Total Liabilities, Deferred Inflows		3,201,111		100,000		,210				002,001		(30,100)		0,000,022	
and Fund Balances	\$	6,647,813	\$	424,201	\$	104,767	\$	21,371	\$	362,891	\$	172,782	\$	7,733,825	
	_		_		_		_		_		_		_		

# Laurens Central School District Reconciliation of Governmental Funds Balance Sheet To the Statement of Net Position June 30, 2021

# Amounts reported for governmental activities in the statement of Net Position are different due to the following:

Total fund balances - governmental funds	\$ 5,806,822
Capital assets used in governmental activities are not financial resources and, therefore, are not reported in the funds.	20,026,661
Certain assets are not financial resources and, therefore are not reported in the funds.	
Defeasance Loss	298,908
Bond Issuance Costs - Prepaid Insurance	6,430
Long-term liabilities are not due and payable in the current period, and, therefore, are not reported in the funds:	
Compensated Absences	(91,285)
Serial Bonds	(9,720,000)
Accrued Interest on Long Term Debt	(12,176)
Unamortized Bond Premiums	(363,814)
Proportionate share of long-term asset and liability associated with participation in other postemployment benefits plan are not current financial resources or obligations and are not reported in the funds.	(2,671,826)
Proportionate share of long-term asset and liability associated with participation in state retirement system are not current financial resources or obligations and are not reported in the funds.	
Teachers' Retirement System	759,180
Employees' Retirement System	(270,739)
Net Position of Governmental Activities:	\$ 13,726,161

# Laurens Central School District Statement of Revenues, Expenditures, and Changes in Fund Balances – Governmental Funds For the year ended June 30, 2021

	General	Special Aid		School Food Service		Library		Debt Service		Capital Projects		Total Governmental Funds	
REVENUES													
Real property taxes	\$ 2,374,454	\$	-	\$	-	\$	-	\$	-	\$	-	\$	2,374,454
Other tax items	414,458		-		-		-		-		-		414,458
Charges for services	36,911		-		-		-		-		-		36,911
Use of money and property	2,139		-		19		0		105		-		2,263
Sale of property and compensation for loss	107		-		-		-		-		-		107
State sources	6,568,429		85,663		6,043		-		-		-		6,660,135
Federal sources	158,787		356,099		180,431		-		-		-		695,317
Sales - school lunch	-		-		20,054		-		-		-		20,054
Miscellaneous	210,874				75				-		-		210,949
Total Revenues	9,766,159	_	441,762		206,622				105				10,414,648
EXPENDITURES													
General support	1,414,037		-		119,046		-		-		-		1,533,083
Instruction	3,805,485		393,564		-		-		-		-		4,199,049
Pupil transportation	496,810		4,289		-		-		-		-		501,099
Community service	4,043		-		-		144		-		-		4,187
Employee benefits	1,842,830		-		10,515		-		-		-		1,853,345
Debt service													
Principal	1,140,000		-		-		-		-		-		1,140,000
Interest	323,501		-		-		-		-		-		323,501
Cost of sales			-		85,318		-		-		-		85,318
Capital outlay							-				131,527		131,527
Total Expenditures	9,026,706		397,853		214,879		144		-		131,527		9,771,109
Excess (Deficiency) of Revenues over Expenditures	739,453		43,909		(8,257)		(144)		105		(131,527)		643,539
OTHER FINANCING SOURCES AND USES													
Operating transfers in	-		5,533		-		-		-		117,745		123,278
Operating transfers (out)	(123,278)		-		-		-		-		<u> </u>		(123,278)
Total Other Sources (Uses)	(123,278)		5,533		-				-		117,745		-
Excess (Deficiency) of Revenues and Other Sources Over Expenditures and Other (Uses)	616,175		49,442		(8,257)		(144)		105		(13,782)		643,539
Fund Balances - Beginning of year Restatement - GASB 84	4,522,633 92,309		137,551		49,475 -		21,515		362,786		(22,986)		5,070,974 92,309
Fund Balances - End of year	\$ 5,231,117	\$	186,993	\$	41,218	\$	21,371	\$	362,891	\$	(36,768)	\$	5,806,822

# Laurens Central School District Reconciliation of Governmental Funds Statement of Revenues, Expenditures, and Changes in Fund Balances to the Statement of Activities For the year ended June 30, 2021

Net Changes in Fund Balance - Total Governmental Funds		\$ 643,539
Capital outlays to purchase or build capital assets are reported in governmental funds as expenditures. However, for governmental activities, these costs are shown in the statement of net position and allocated over their useful lives as depreciation expense in the statement of activities. This is the amount by which depreciation expense and cost of assets disposed exceeded capital outlays in the period.		
Depreciation Expense	(750,039)	(460 E20)
Capital Outlays _	292,667	(460,529)
Bond proceeds provide current financial resources to governmental funds, but issuing debt increases long-term liabilities in the statement of Net Position. Repayment of bond principal is an expenditure in governmental funds, but the repayment reduces long-term liabilities in the statement of Net Position. This is the amount by which repayment of bond principal exceeded (was less than) the proceeds from issuance of debt for the period.		
Repayment of Bond Principal	1,140,000	
Amortization of Bond premiums	72,103	1,212,103
Certain expenses in the statement of activities do not require the use of current financial resources and therefore are not reported as expenditures in governmental funds.		
Change in Compensated Absences	21,409	
Change in Other Post Employment Benefits Payable	(215,648)	
Amortization of Bond Issuance Costs	(1,528)	
Amortization of Defeasance Loss	(72,289)	
Change in Accrued Interest _	1,081	(266,975)
(Increases) decreases in proportionate share of net pension asset/liability reported in the Statement of Activities do not provide for or require the use of current financial resources and therefore are not reported as revenues or expenditures in the governmental funds.		
Teachers' Retirement System	(368,594)	
Employees' Retirement System	73,386	(295,208)
Change in Net Position - Governmental Activities		\$ 832,930

# Laurens Central School District Statement of Fiduciary Net Position June 30, 2021

	Private Purpose Trusts		Custodial Fund		
ASSETS Cash - unrestricted	Ф		¢	442 400	
	\$	94 255	\$	442,109	
Cash - restricted		84,255		-	
Due from governmental funds		4,548			
Total Assets		88,803		442,109	
LIABILITIES Other liabilities Due to governmental funds Total Liabilities		- - -		2,498 417,269 419,767	
NET POSITION					
Restricted	\$	88,803	\$	22,342	

# Statement of Changes in Fiduciary Net Position For the year ended June 30, 2021

	Р	Private urpose Trusts	Custodial Fund			
ADDITIONS						
Gifts and contributions Miscellanous revenues	\$	20,895	\$	- 7,888		
Total Additions		20,895		7,888		
DEDUCTIONS						
Contractual expenditures		-		3,496		
Scholarships and awards		12,677		-		
Total Deductions		12,677		3,496		
Change in Net Position		8,218		4,392		
Net Position - Beginning of year		80,585		-		
Restatement - GASB 84				17,950		
Net Position - End of Year	\$	88,803	\$	22,342		

#### **Notes to the Financial Statements**

#### **Note 1 SUMMARY OF SIGNIFICANT ACCOUNTING POLICIES**

The financial statements of the Laurens Central School District (the "District") have been prepared in conformity with generally accepted accounting principles (GAAP) as apply to governmental units. Those principles are prescribed by the Governmental Standards Board (GASB), which is the accepted standard-setting body for establishing governmental accounting and financial reporting principles.

Certain significant accounting principles and policies utilized by the District are described below:

# A) Reporting Entity

The Laurens Central School District is governed by the laws of New York State. The District is an independent entity governed by an elected Board of Education consisting of seven members. The President of the Board serves as the chief fiscal officer and the Superintendent is the chief executive officer. The Board is responsible for, and controls all activities related to public school education within the District. Board members have authority to make decisions, power to appoint management, and primary accountability for all fiscal matters.

The reporting entity of the District is based upon criteria set forth by GASB Statement 14, The Financial Reporting Entity, as amended by GASB Statement 39, Component Units. The financial reporting entity consists of the primary government, organizations for which the primary government is financially accountable and other organizations for which the nature and significance of their relationship with the primary government are such that exclusion would cause the reporting entity's financial statements to be misleading or incomplete.

The accompanying financial statements present the activities of the District and other organizational entities determined to be includable in the District's financial reporting entity. The District is not a component unit of another reporting entity. The decision to include a potential component unit in the District's reporting entity is based on several criteria including legal standing, fiscal dependency, and financial accountability. Based on the application of these criteria, the following is a brief description of certain entities included in the District's reporting entity.

#### i) Extraclassroom Activity Funds

The Extraclassroom Activity Funds of the District represent funds of the students of the District. The Board of Education exercises general oversight of these funds. The Extraclassroom Activity Funds are independent of the District with respect to its financial transactions and the designation of student management. Separate audited financial statements (cash basis) of the Extraclassroom Activity Funds are included with this report. The district accounts for assets held as an agent for various student organizations in an agency fund.

# ii) Scholarship Funds

The Scholarship Funds of the District represent funds of donors. The Board of Education exercises general oversight of these funds. These funds are independent of the District with respect to its financial transactions. Separate audited fiduciary schedules of the Scholarship Funds are included with this report. The district accounts for assets held as an agent for various student organizations in a Trust fund.

#### **Notes to the Financial Statements**

# B) Joint Venture

The District is one of several component school districts in the Madison-Oneida Board of Cooperative Educational Services (BOCES). A BOCES is a voluntary, cooperative association of school districts in a geographic area that share planning, services, and programs which provide educational and support activities. There is no authority or process by which a school district can terminate its status as a BOCES component.

BOCES are organized under §1950 of the New York State Education Law. A BOCES Board is considered a corporate body. Members of a BOCES Board are nominated and elected by their component member boards in accordance with provisions of §1950 of the New York State Education Law. All BOCES property is held by the BOCES Board as a corporation (§1950(6)). In addition, BOCES Boards also are considered municipal corporations to permit them to contract with other municipalities on a cooperative basis under §119-n(a) of the New York State General Municipal Law.

A BOCES' budget is comprised of separate budgets for administrative, program and capital costs. Each component district's share of administrative and capital cost is determined by resident public school district enrollment, as defined in the New York State Education Law, §1950(4)(b)(7). In addition, component districts pay tuition or a service fee for programs in which its students participate.

During the year, the District was billed \$1,156,567 for BOCES administrative and program costs. The District's share of BOCES aid amounted to \$468,507. Financial statements for BOCES are available from the ONC BOCES administrative office.

# C) Basis of Presentation

#### i) District-wide statements:

The Statement of Net Position and the Statement of Activities present financial information about the District's governmental activities. These statements include the financial activities of the overall government in its entirety, except those that are fiduciary. Eliminations have been made to minimize the double counting of internal transactions. Governmental activities generally are financed through taxes, State aid, intergovernmental revenues, and other exchange and nonexchange transactions. Operating grants include operating-specific and discretionary (either operating or capital) grants, while the capital grants column reflects capital-specific grants.

The Statement of Activities presents a comparison between direct expenses and program revenues for each function of the District's governmental activities. Direct expenses are those that are specifically associated with and are clearly identifiable to a particular function. Program revenues include charges paid by the recipients of goods or services offered by the programs, and grants and contributions that are restricted to meeting the operational or capital requirements of a particular program. Revenues that are not classified as program revenues, including all taxes, are presented as general revenues.

#### **Notes to the Financial Statements**

# ii) Fund financial statements:

The fund statements provide information about the District's funds, including fiduciary funds. Separate statements for each fund category (governmental and fiduciary) are presented. The emphasis of fund financial statements is on major governmental funds, each displayed in a separate column. If some funds are treated as non-major, add "All remaining governmental funds are aggregated and reported as non-major funds."

The District reports the following major governmental funds:

General Fund: This is the District's primary operating fund. It accounts for all financial transactions that are not required to be accounted for in another fund.

Special Revenue Funds: These funds account for the proceeds of specific revenue sources, such as federal and State grants, that are legally restricted to expenditures for specified purposes, school lunch operations, and other activities whose funds are restricted as to use. These legal restrictions may be imposed either by governments that provide the funds, or by outside parties.

Capital Projects Funds: These funds are used to account for the financial resources used for acquisition, construction, or major repair of capital facilities. For these funds, each capital project is assessed to determine whether it is a major or non-major fund. Those capital projects that are determined to be major are reported in separate columns in the financial statements. Those that are determined to be non-major are reported in the supplemental schedules either separately or in the aggregate.

*Debt Service Fund*: This fund accounts for the accumulation of resources and the payment of principal and interest on long-term general obligation debt of governmental activities.

Fiduciary Funds: Fiduciary activities are those in which the District acts as trustee or agent for resources that belong to others. These activities are not included in the District-wide financial statements, because their resources do not belong to the District, and are not available to be used. There are two classes of fiduciary funds:

*Private purpose trust funds*: These funds are used to account for trust arrangements in which principal and income benefits annual third party awards and scholarships for students. Established criteria govern the use of the funds and members of the District or representatives of the donors may serve on committees to determine who benefits.

Agency funds: These funds are strictly custodial in nature and do not involve the measurement of results of operations. Assets are held by the District as agent for various student groups or extraclassroom activity funds and for payroll or employee withholding.

# D) Measurement focus and basis of accounting

The District-wide and fiduciary fund financial statements are reported using the economic resources measurement focus and the accrual basis of accounting. Revenues are recorded when earned and expenses are recorded at the time liabilities are incurred, regardless of when the related cash transaction takes place. Nonexchange transactions, in which the District gives or receives value without directly receiving or giving equal value in exchange, include property taxes, grants and donations. On an accrual basis, revenue from property taxes is recognized in the fiscal year for which the taxes are levied. Revenue from grants and donations is recognized in the fiscal year in which all eligibility requirements have been satisfied.

#### **Notes to the Financial Statements**

The governmental fund statements are reported using the current financial resources measurement focus and the modified accrual basis of accounting. Under this method, revenues are recognized when measurable and available. The District considers all revenues reported in the governmental funds to be available if the revenues are collected within 60 days after the end of the fiscal year.

Expenditures are recorded when the related fund liability is incurred, except for principal and interest on general long-term debt, claims and judgments, and compensated absences, which are recognized as expenditures to the extent they have matured. General capital asset acquisitions are reported as expenditures in governmental funds. Proceeds of general long-term debt and acquisitions under capital leases are reported as other financing sources.

# E) Property Taxes

Real property taxes are levied annually by the Board of Education no later than September 1<sup>st</sup>, and become a lien on August 31<sup>st</sup>. Taxes are collected during the period September 2<sup>st</sup> to October 31<sup>st</sup>.

Uncollected real property taxes are subsequently enforced by the County in which the District's taxpayer is located. The County pays an amount representing uncollected real property taxes transmitted to the County for enforcement to the District no later than the following April 1<sup>st</sup>.

#### F) Restricted resources

When an expense is incurred for purposes for which both restricted and unrestricted Net Position are available, the District's policy concerning which to apply first varies with the intended use, and with associated legal requirements, many of which are described elsewhere in these Notes.

## G) Interfund transactions

The operations of the District include transactions between funds. These transactions may be temporary in nature, such as with interfund borrowings. The District typically loans resources between funds for the purpose of providing cash flow. These interfund receivables and payables are expected to be repaid with one year. Permanent transfers of funds include the transfer of expenditure and revenues to provide financing or other services.

In the district-wide statements, the amounts reported on the Statement of Net Position for interfund receivables and payables represent amounts due between different fund types (governmental activities and fiduciary funds). Eliminations have been made for all interfund receivables and payables between the funds, with the exception of those due from or to the fiduciary funds.

The governmental funds report all interfund transactions as originally recorded. Interfund receivables and payables may be netted on the accompanying governmental funds balance sheet when it is the District's practice to settle these amounts at a net balance based upon the right of legal offset.

Refer to note 9 for detailed disclosure by individual fund for interfund receivables, payables, expenditures and revenues activity.

### H) Estimates

The preparation of financial statements in conformity with accounting principles generally accepted in the United States of America requires management to make estimates and assumptions that affect the reported amount of assets and liabilities and disclosure of contingent assets and liabilities at the date of the financial statements and the reported revenues and expenses during the reporting period. Actual results could differ from those estimates. Estimates and assumptions are made in a variety of areas, including computation of encumbrances, compensated absences, other postemployment benefits,

#### **Notes to the Financial Statements**

potential contingent liabilities and useful lives of long-lived assets.

# I) Cash (and cash equivalents)/Investments

The District's cash and cash equivalents consist of cash on hand, demand deposits, and short-term investments with original maturities of three months or less from date of acquisition.

New York State law governs the District's investment policies. Resources must be deposited in FDIC-insured commercial banks or trust companies located within the State. Permissible investments include obligations of the United States Treasury, United States Agencies, repurchase agreements and obligations of New York State or its localities.

Collateral is required for demand and time deposits and certificates of deposit not covered by FDIC insurance. Obligations that may be pledged as collateral are obligations of the United States and its agencies and obligations of the State and its municipalities and Districts.

# J) Investments in Marketable Securities

Investments are accounted for in the fiduciary funds. The District carries investments in marketable securities and all debt securities with readily determinable fair values at their fair values based on quoted prices in active markets (all Level 1 measurements) in the Statement of Fiduciary Net Position. Unrealized gains and losses are included in the change in Net Position in the accompanying Statement of Changes in Fiduciary Net Position

#### K) Receivable (or Accounts receivable)

Receivables (accounts receivable) are shown gross, with uncollectible amounts recognized under the direct write-off method. No allowance for uncollectible accounts has been provided since it is believed that such allowance would not be material.

# L) Inventories and prepaid items

Inventories of food in the School Lunch Fund are recorded at cost on a first-in, first-out basis, or in the case of surplus food, at stated value that approximates market. Purchases of inventoriable items in other funds are recorded as expenditures at the time of purchase and are considered immaterial in amount.

Prepaid items represent payments made by the District for which benefits extend beyond year-end. These payments to vendors reflect costs applicable to future accounting periods and are recorded as prepaid items in both the district-wide and fund financial statements. These items are reported as assets on the statement of net position or balance sheet using the consumption method. A current asset for the prepaid amounts is recorded at the time of purchase and an expense/expenditure is reported in the year the goods or services are consumed.

# M) Other assets/restricted assets

Certain proceeds from serial bonds and bond anticipation notes, as well as resources set aside for their repayment are classified as restricted assets in the district-wide financial statements and their use is limited by applicable bond covenants.

In the district-wide financial statements, bond issuance costs are capitalized and amortized over the life of the debt issue. In the funds statements these same costs are netted against bond proceeds and recognized in the period of issuance.

#### **Notes to the Financial Statements**

# N) Capital assets

Capital assets are reported at actual cost for acquisitions subsequent to July 1, 2014. For assets acquired prior to this date, estimated historical costs, based on appraisals conducted by independent third-party professionals were used. Donated assets are reported at estimated fair market value at the time received.

Capitalization thresholds (the dollar value above which asset acquisitions are added to the capital asset accounts), depreciation methods, and estimated useful lives of capital assets reported in the District-wide statements are as follows:

	Capitalization	Depreciation	Estimated
Classes of Capital Assets	Threshold	Method	Useful Life
Land Improvements	\$500	Straight Line	20 – 30 Years
Buildings and Improvements	\$500	Straight Line	20 – 50 Years
Furniture, Equipment and Vehicles	\$500	Straight Line	8 – 20 Years

Capital assets that are not depreciated include land and construction in progress. Certain infrastructure capital assets are accounted for using the modified approach permitted for eligible assets under GASB 34. The modified approach requires that an asset management system be established which assures that an expenditure amount sufficient to preserve the assets in good condition for proper and efficient functioning is budgeted each year in lieu of depreciation. Accordingly, all expenditures made for those assets, other than additions and improvements that increase capacity or efficiency, are charged to expense in the period incurred instead of calculating depreciation. The school district is required to conduct a condition assessment of these assets at least once every three years.

# O) <u>Deferred Outflows and Inflows of Resources</u>

In addition to assets, the Statement of Net Position will sometimes report a separate section for deferred outflows of resources. This separate financial statement element, deferred outflows of resources, represents a consumption of net position that applies to a future period and so will not be recognized as an outflow of resources (expense/expenditure) until then. The government has three items that qualify for reporting in this category. First is the deferred charge on refunding reported in the government-wide Statement of Net Position. A deferred charge on refunding results from the difference in the carrying value of refunded debt and its reacquisition price. This amount is deferred and amortized over the shorter of the life of the refunded or refunding debt. The second item is related to pensions reported in the district-wide Statement of Net Position. This represents the effect of the net change in the District's proportion of the collective net pension asset or liability and difference during the measurement period between the District's contributions and its proportion share of total contributions to the pension systems not included in pension expense. Lastly is the District contributions to the pension systems (TRS and ERS Systems) subsequent to the measurement date.

In addition to liabilities, the statement of net position will sometimes report a separate section for deferred inflows of resources. This separate financial statement element, deferred inflows of resources, represents an acquisition of net position that applies to a future period(s) and so will not be recognized as an inflow of resources (revenue) until that time. The District has three items that qualify for reporting in this category. First arises only under a modified accrual basis of accounting and is reported as unavailable revenue – property taxes. The second item is related to pensions reported in the district-wide Statement of Net Position. This represents the effect of the net change in the District's proportion of the collective net pension liability (ERS System) and difference during the measurement periods between the District's contributions and its proportion share of total contributions to the pension systems not included in pension expense.

#### P) Unearned revenues

#### **Notes to the Financial Statements**

The District reports unearned revenues on its Statement of Net Position and its Balance Sheet. On the Statement of Net Position, unearned revenue arises when resources are received by the District before it has legal claim to them, as when grant monies are received prior to incurrence of qualifying expenditures. In subsequent periods, when the District has legal claim to resources, the liability for unearned revenue is removed and revenue is recognized.

# Q) <u>Vested employee benefits</u>

Compensated absences consist of unpaid accumulated annual sick leave, vacation, and sabbatical time:

Sick leave eligibility and accumulation is specified in negotiated labor contracts, and in individual employment contracts. Upon retirement, resignation or death, employees may contractually receive a payment based on unused accumulated sick leave.

District employees are granted *vacation* in varying amounts, based primarily on length of service and service position. Some earned benefits may be forfeited if not taken within varying time periods.

Consistent with GASB Statement 16, Accounting for Compensated Absences, the liability has been calculated using the vesting/termination method and an accrual for that liability is included in the district-wide financial statements. The compensated absences liability is calculated based on the pay rates in effect at year-end.

In the funds statements only the amount of matured liabilities is accrued within the General Fund based upon expendable and available financial resources. These amounts are expensed on a pay-as-you go basis.

# R) Other benefits

District employees participate in the New York State Employees' Retirement System and the New York State Teachers' Retirement System.

In addition to providing pension benefits, the District provides post-employment health insurance coverage and survivor benefits to retired employees and their survivors in accordance with the provision of various employment contracts in effect at the time of retirement. Substantially all of the District's employees may become eligible for these benefits if they reach normal retirement age while working for the District. Health care benefits are provided through plans whose premiums are based on the benefits paid during the year. The District recognizes the cost of providing health insurance by recording its share of insurance premiums as an expense.

# S) Short-term debt

The District may issue Revenue Anticipation Notes (RAN) and Tax Anticipation Notes (TAN), in anticipation of the receipt of revenues. These notes are recorded as a liability of the fund that will actually receive the proceeds from the issuance of the notes. The RAN's and TAN's represent a liability that will be extinguished by the use of expendable, available resources of the fund.

The District may issue budget notes up to an amount not to exceed 5% of the amount of the annual budget during any fiscal year for expenditures for which there is an insufficient or no provision made in the annual budget. The budget note must be repaid no later than the close of the second fiscal year succeeding the year in which the note was issued.

The District may issue Bond Anticipation Notes (BAN), in anticipation of proceeds from the subsequent sale of bonds. These notes are recorded as current liabilities of the funds that will actually receive the

#### **Notes to the Financial Statements**

proceeds from the issuance of bonds. State law requires that BAN's issued for capital purposes be converted to long-term financing within five years after the original issue date.

The District may issue deficiency notes up to an amount not to exceed 5% of the amount of that same year's annual budget in any fund or funds arising from revenues being less than the amount estimated in the budget for that fiscal year. The deficiency notes may mature no later than the close of the fiscal year following the fiscal year in which they were issued. However, they may mature no later than the close of the second fiscal year after the fiscal year in which they were issued, if the notes were authorized and issued after the adoption of the budget for the fiscal year following the year in which they were issued.

## T) Accrued liabilities and long-term obligations

Payables, accrued liabilities and long-term obligations are reported in the district-wide financial statements. In the governmental funds, payables and accrued liabilities are paid in a timely manner and in full from current financial resources. Claims and judgments, and compensated absences that will be paid from governmental funds, are reported as a liability in the funds financial statements only to the extent that they are due for payment in the current year. Bonds and other long-term obligations that will be paid from governmental funds are recognized as a liability in the fund financial statements when due.

Long-term obligations represent the District's future obligations or future economic outflows. The liabilities are reported as due in one year or due within more than one year in the Statement of Net Position.

# U) Net Position/Fund Balance

#### Net Position Flow Assumption:

Sometimes the District will fund outlays for a particular purpose from both restricted (e.g., restricted bond or grant proceeds) and unrestricted resources. In order to calculate the amounts to report as restricted – net position and unrestricted – net position in the district-wide financial statements, a flow assumption must be made about the order in which the resources are considered to be applied. In the absence of a specifically identified use of restricted net position, the District's policy is to use unrestricted net position available prior to using restricted net position.

#### Fund Balance Flow Assumption:

Sometimes the District will fund outlays for a particular purpose from both restricted and unrestricted resources (the total of committed, assigned, and unassigned fund balance). In order to calculate the amounts to report as restricted, committed, assigned, and unassigned fund balance in the governmental fund financial statements a flow assumption must be made about the order in which the resources are considered to be applied.

### Order of Use of Fund Balance:

Order of Use of Fund Balance: The District's policy is to apply expenditures against unassigned fund balance, assigned fund balance, committed fund balance, restricted fund balance and non-spendable fund balance at the end of the fiscal year. For all funds, non-spendable fund balances are determined first and then restricted fund balances for specific purposes are determined. Any remaining fund balance amounts for funds other than the General Fund are classified as restricted or assigned fund balance. In the general fund, committed fund balance is determine next and then assigned. The remaining amounts are reported as unassigned. Assignments of fund balance cannot cause a negative unassigned fund balance.

In the district-wide statements there are three classes of Net Position:

#### **Notes to the Financial Statements**

Invested in capital assets, net of related debt – consists of net capital assets (cost less accumulated depreciation) reduced by outstanding balances of related debt obligations from the acquisition, constructions or improvements of those assets.

Restricted Net Position – reports Net Position when constraints placed on the assets are either externally imposed by creditors (such as through debt covenants), grantors, contributors, or laws or regulations of other governments, or imposed by law through constitutional provisions or enabling legislation.

Unrestricted Net Position – reports all other Net Position that do not meet the definition of the above two classifications and are deemed to be available for general use by the District.

#### **Fund statements:**

In the fund basis statements there are five classifications of fund balance:

**Non-spendable** fund balance - Includes amounts that cannot be spent because they are either not in spendable form or legally or contractually required to be maintained intact. Non-spendable fund balance includes School Lunch Fund inventory of \$3,865.

**Restricted** - includes amounts with constraints placed on the use of resources either externally imposed by creditors, grantors, contributors or laws or regulations of other governments; or imposed by law through constitutional provisions or enabling legislation. All encumbrances of funds other than the General fund are classified as restricted fund balance. The School District has established the following restricted fund balances:

#### Capital Reserve Fund

According to Education Law §3651, must be used to pay the cost of any object or purpose for which bonds may be issued. The creation of a capital reserve fund requires authorization by a majority of the voters establishing the purpose of the reserve, the ultimate amount, its probable term and the source of the funds. Expenditure may be made from the reserve only for a specific purpose further authorized by the voters. The form for the required legal notice for the vote on establishing and funding the reserve and the form of the proposition to be placed on the ballot are set forth in §3651 of the Education Law. This reserve is accounted for in the General Fund under Restricted Fund Balance.

#### Repair Reserve Fund

According to General Municipal Law §6-d, must be used to pay the cost of repairs to capital improvements or equipment, which repairs are of a type not recurring annually. The Board of Education without voter approval may establish a repair reserve fund by a majority vote of its members. Voter approval is required to fund this reserve (Opinion of the New York State Comptroller 81-401). Expenditures from this reserve may be made only after a public hearing has been held, except in emergency situations. If no hearing is held, the amount expended must be repaid to the reserve fund over the next two subsequent fiscal years.

# Employee Benefit Accrued Liability Reserve Fund

According to General Municipal Law §6-p, must be used for the payment of accrued employee benefit due an employee upon termination of the employee's service. This reserve may be established by a majority vote of the Board and is funded by budgetary appropriations and such other reserves and funds that may be legally appropriated.

# Tax Certiorari Reserve Fund

#### **Notes to the Financial Statements**

According to Education Law §3651.1-a, must be used to establish a reserve fund for tax certiorari and to expend from the fund without voter approval. The monies held in the reserve shall not exceed the amount that might reasonably be deemed necessary to meet anticipated judgments and claims arising out of tax certiorari proceedings. Any resources deposited to the reserve which are not expended for tax certiorari proceedings in the year such monies are deposited must be returned to the General Fund on or before the first day of the fourth fiscal year after deposit of these monies.

# Retirement Contributions Reserve Fund

According to General Municipal Law §6-r, all expenditures made from the retirement contributions reserve fund must be used for financing retirement contributions to the New York State and Local Employees' Retirement System. This reserve is established by Board resolution and is funded by budgetary appropriation and such other reserves and funds that may be legally appropriated. The reserve must be accounted for separate and apart from all other funds and a detailed report of the operation and condition of the fund must be provided to the Board. This reserve is accounted for in the General Fund. Effective April 1, 2019, a Board may adopt a resolution establishing a subfund for contributions to the New York State Teachers' Retirement System. During a fiscal year, the Board may authorize payment into the sub- fund of up to 2% of the total covered salaries paid during the preceding fiscal year, with the total amount funded not to exceed 10% of the total covered salaries during the preceding fiscal year. The sub-fund is separately administered, but must comply with all the existing provisions of General Municipal Law §6-r.

## Liability Claims and Property Loss Reserve Fund

According to Education Law §1709(8) (c), must be used to pay for liability claims and property loss incurred. Separate funds for liability claims and property loss are required and these reserves may not in total exceed 3% of the annual budget or \$15,000, whichever is greater. This type of reserve fund may be utilized only by school districts, except city school districts with a population greater than 125,000.

#### Workers' Compensation Reserve Fund

According to General Municipal Law §6-j, must be used to pay for compensation benefits and other expenses authorized by Article 2 of the Workers' Compensation Law, and for payment of expenses of administering this self-insurance program. The reserve may be established by Board action, and is funded by budgetary appropriations and such other funds as may be legally appropriated. Within sixty days after the end of any fiscal year, excess amounts may either be transferred to another reserve or the excess applied to the appropriations of the next succeeding fiscal year's budget.

# Insurance Reserve Fund

According to General Municipal Law §6-n, must be used to pay liability, casualty and other types of losses, except losses incurred for which the following types of insurance may be purchased: life, accident, health, annuities, fidelity and surety, credit, title residual value and mortgage guarantee. In addition, this reserve may not be used for any purpose for which a special reserve may be established pursuant to law (for example, for unemployment compensation insurance). The reserve may be established by Board action, and funded by budgetary appropriations, or such other funds as may be legally appropriated. There is no limit on the amount that may be accumulated in the Insurance Reserve; however, the annual contribution to this reserve may not exceed the greater of \$33,000 or 5% of the budget. Settled or compromised claims up to \$25,000 may be paid from the reserve without judicial approval.

#### Unemployment Insurance Payment Reserve Fund

According to General Municipal Law §6-m, must be used to pay the cost of reimbursement to the State Unemployment Insurance Fund for payments made to claimants where the employer has elected to use the benefit reimbursement method. The reserve may be established by Board action

#### **Notes to the Financial Statements**

and is funded by budgetary appropriations and such other funds as may be legally appropriated. Within sixty days after the end of any fiscal year, excess amounts may either be transferred to another reserve or the excess applied to the appropriations of the next succeeding fiscal year's budget. If the School District elects to convert to tax (contribution) basis, excess resources in the fund over the sum sufficient to pay pending claims may be transferred to any other reserve fund.

#### **Debt Service Reserve Fund**

According to General Municipal Law §6-I , the Mandatory Reserve for Debt Service must be established for the purpose of retiring the outstanding obligations upon the sale of District property or capital improvement that was financed by obligations that remain outstanding at the time of sale. The funding of the reserve is from the proceeds of the sale of School District property or capital improvement.

#### Encumbrances

Encumbrance accounting, under which purchase orders, contracts and other commitments of expenditures are recorded for budgetary control purposes in order to reserve applicable appropriations, is employed as a control in preventing over-expenditure of established appropriations. Open encumbrances are reported as restricted fund balance in all funds other than the General Fund, since they do not constitute expenditures or liabilities and will be honored through budget appropriations in the subsequent year.

#### Restricted fund balance includes the following:

#### General Fund

Workers compensation	\$ 53,458
Unemployment	125,194
Retirement contributions - ERS	88,638
Retirement contributions - TRS	43,323
Tax Certiorari	78,671
Employee benefit accrued liability	444,154
Capital	2,314,048
Repairs	387,089
Student activities	92,310
Debt Service Fund	362,891
Special Aid Fund	 186,993
Total restricted funds	\$ 4,176,769

**Committed** - Includes amounts that can only be used for the specific purposes pursuant to constraints imposed by formal action of the school districts highest level of decision making authority, i.e., the Board of Education. The School District has no committed fund balances as of June 30, 2021.

**Assigned** - Includes amounts that are constrained by the school district's intent to be used for specific purposes, but are neither restricted nor committed. The purpose of the constraint must be narrower than the purpose of the general fund, and in funds other than the general fund, assigned fund balance represents the residual amount of fund balance. Assigned fund balance also includes an amount appropriated to partially fund the subsequent year's budget, as well as encumbrances not classified as restricted at the end of the fiscal year.

#### Reserve for Insurance Recoveries

Reserve for Insurance Recoveries (Education Law §1718(2)) is used at the end of the fiscal year to account for unexpended proceeds of insurance recoveries. They will be held there pending action by the Board on their disposition. This reserve will not be used if the insurance recovery is

#### **Notes to the Financial Statements**

expended in the same fiscal year in which it was received. The reserve is accounted for in the general fund.

**Unassigned** - Includes all other General Fund amounts that do not meet the definition of the above four classifications and are deemed to be available for general use by the District and could report a surplus or deficit. In funds other than the general fund, the unassigned classification is used to report a deficit fund balance resulting from overspending for specific purposes for which amounts had been restricted or assigned. In accordance with state guidelines, unassigned fund balance in the general fund includes the following reserve:

#### Reserve for Tax Reduction

Reserve for Tax Reduction (Education Law §1604(36) and §1709(37)) is used for the gradual use of the proceeds of the sale of District real property where such proceeds are not required to be placed in a mandatory reserve for debt service. Specifically, the District is permitted to retain the proceeds of the sale for a period not to exceed ten years, and to use them during that period for tax reduction. The reserve is accounted for in the general fund.

#### Unassigned Fund Balance

NYS Real Property Tax Law §1318 limits the amount of unexpended surplus funds, excluding the reserve for tax reduction, a school district can retain to no more than 4% of the District's budget for the General Fund for the ensuing fiscal year. Non-spendable and restricted fund balance of the General Fund are excluded from the 4% limitation. Amounts appropriated for the subsequent year, encumbrances and amounts reserved for insurance recoveries are also excluded from the 4% limitation.

## V) New Accounting Standards

The District has adopted all current Statements of the Governmental Accounting Standards Board (GASB) that are applicable. At June 30, 2021, the District implemented the following new standard issued by GASB:

GASB has issued Statement No. 84, Fiduciary Activities	Effective for the year ending June 30, 2021
GASB has issued Statement No. 90, Accounting and Financial Reporting for Majority Equity Interest	Effective for the year ending June 30, 2021

## W) Future Changes in Accounting Standards

GASB has issued Statement No. 87, <i>Leases</i>	Effective for the year ending June 30, 2022
GASB has issued Statement No. 89, Accounting for Interest Cost Incurred Before the End of a Construction Period	Effective for the year ending June 30, 2022
GASB has issued Statement No. 91, Conduit Debt Obligations	Effective for the year ending June 30, 2023
GASB has issued Statement No. 92, Omnibus 2020	Effective for the year ending June 30, 2022

#### **Notes to the Financial Statements**

GASB has issued Statement No. 93, Replacement of Interbank Offered Rates	Effective for the year ending June 30, 2022
GASB has issued Statement No. 94, <i>Public-Private and Public-Public Partnerships and Availability Payment Arrangements</i>	Effective for the year ending June 30, 2023
GASB has issued Statement No. 96, Subscription-Based Information Technology Arrangements	Effective for the year ending June 30, 2023
GASB has issued Statement No. 97, Certain Component Unit Criteria, and Accounting and Financial Reporting for Internal Revenue Code Section 457 Deferred Compensation Plans – an amendment of GASB Statements No. 14 and No. 84, and a supersession of GASB Statement No. 32	Effective for the year ending June 30, 2022

The school district will evaluate the impact each of these pronouncements may have on its financial statements and will implement them as applicable and when material.

## Note 2 EXPLANATION OF CERTAIN DIFFERENCES BETWEEN GOVERNMENTAL FUND STATEMENTS AND DISTRICT-WIDE STATEMENTS

Due to the differences in the measurement focus and basis of accounting used in the governmental fund statements and the District-wide statements, certain financial transactions are treated differently. The basic financial statements contain a full reconciliation of these items. The differences result primarily from the economic focus of the Statement of Activities, compared with the current financial resources focus of the governmental funds.

A) Total fund balances of governmental funds vs. net position of governmental activities:

Total fund balances of the District's governmental funds differ from "net position" of governmental activities reported in the Statement of Net Position. This difference primarily results from the additional long-term economic focus of the Statement of Net Position versus the solely current financial resources focus of the governmental fund Balance Sheets.

B) Statement of Revenues, Expenditures and Changes in Fund Balance vs. Statement of Activities:

Differences between the governmental funds Statement of Revenues, Expenditures and Changes in Fund Balance and the Statement of Activities fall into one of three broad categories. The amounts shown below represent:

i) Long-term revenue differences:

Long-term revenue differences arise because governmental funds report revenues only when they are considered "available", whereas the Statement of Activities reports revenues when earned. Differences in long-term expenses arise because governmental funds report on a modified accrual basis, whereas the accrual basis of accounting is used on the Statement of Activities.

ii) Capital related differences:

Capital related differences include the difference between proceeds for the sale of capital assets reported on governmental fund statements and the gain or loss on the sale of assets as reported on the Statement of Activities, and the difference between recording an expenditure for the purchase of capital items in the governmental fund statements and depreciation expense on those items as recorded in the Statement of Activities.

#### **Notes to the Financial Statements**

### iii) Long-term debt transaction differences:

Long-term debt transaction differences occur because both interest and principal payments are recorded as expenditures in the governmental fund statements, whereas interest payments are recorded in the Statement of Activities as incurred, and principal payments are recorded as a reduction of liabilities in the Statement of Net Position.

#### iv) Pension differences:

Pension differences occur as a result of changes in the District's proportion of the collective net pension asset/liability and differences between the District's contributions and its proportionate share of the total contributions to the pension systems.

#### v) OPEB differences:

OPEB differences occur as a result of changes in the District's total OPEB liability and differences between the District's contributions and OPEB expense.

#### Note 3 IMPLEMENTATION OF NEW ACCOUNTING STANDARD

In 2021, the District implemented the provisions of Governmental Accounting Standards Board (GASB) Statement No. 84, Fiduciary Activities accounting standard. This statement improves guidance regarding the identification of fiduciary activities for accounting and financial reporting purposes and how those activities should be reported. The implementation of this standard required that the District present a Statement of Changes in Fiduciary Net Position for Custodial Funds for 2021. The implementation of this standard required the District to reclassify previously reported agency funds as custodial funds. The impact to the District resulted in certain activities previously reported as fiduciary not being considered fiduciary under GASB 84.

### Note 4 STEWARDSHIP, COMPLIANCE AND ACCOUNTABILITY

#### **Budgets**

The District administration prepares a proposed budget for approval by the Board of Education for the following governmental funds for which legal (appropriated) budgets are adopted:

#### General Fund

The voters of the District approved the proposed appropriation budget for the general fund.

Appropriations are adopted at the program line-item level.

Appropriations established by the adoption of the budget constitute a limitation on expenditures (and encumbrances) that may be incurred. Appropriations lapse at the end of the fiscal year unless expended or encumbered. Encumbrances will lapse if not expended in the subsequent year. Appropriations authorized for the current year are increased by the planned use of specific reserves, and budget amendments approved by the Board of Education as a result of selected new revenue sources not included in the original budget (when permitted by law). These supplemental appropriations may occur subject to legal restrictions, if the Board approves them because of a need that exists which was not determined at the time the budget was adopted. Supplemental appropriations occurred during the year:

- Capital Reserve was appropriated to accommodate a bus and vehicle purchase.

#### **Notes to the Financial Statements**

Budgets are adopted annually on a basis consistent with GAAP. Appropriations authorized for the year are increased by the amount of encumbrances carried forward from the prior year.

### Capital Project

Budgets are established and used for individual capital project funds expenditures as approved by a special referendum of the District's voters. The maximum project amount authorized is based primarily upon the cost of the project, plus any requirements for external borrowings, not annual appropriations. These budgets do not lapse and are carried over to subsequent fiscal years until the completion of the projects.

## Special Aid Funds

Budgets are established by grantors and used for individual program fund expenditures. The maximum program amount authorized is based upon the grantor contracts and agreements not annual appropriations. These budgets do not lapse and are carried over to subsequent fiscal years until the completion of the program.

#### **Encumbrances**

Encumbrance accounting is used for budget control and monitoring purposes and is reported as a part of the governmental funds. Under this method, purchase orders, contracts and other commitments for the expenditure of monies are recorded to reserve applicable appropriations. Outstanding encumbrances as of year-end are presented as reservations of fund balance and do not represent expenditures or liabilities. These commitments will be honored in the subsequent period. Related expenditures are recognized at that time, as the liability is incurred or the commitment is paid.

The District's unassigned fund balance was in excess of the New York State Real Property Tax Law §1318 limit, which restricts it to an amount not greater than 4% of the District's budget for the upcoming school year.

The following funds had a deficit fund balance at yearend: Capital projects fund.

## Note 5 CASH (AND CASH EQUIVALENTS) – CUSTODIAL CREDIT, CONCENTRATION OF CREDIT, INTEREST RATE AND FOREIGN CURRENCY RISKS

#### Cash

Custodial credit risk is the risk that in the event of a bank failure, the District's deposits may not be returned to it. While the District does not have a specific policy for custodial credit risk, New York State statutes govern the District's investment policies, as discussed previously in these Notes.

The District's aggregate bank balances (disclosed in the financial statements), included balances not covered by depository insurance at year-end, collateralized as follows:

Undercollateralized	\$ -
Collateralized with securities held by the pledging financial institution, or	
it's trust department or agent, in the District's name	\$ 5,251,731

Restricted cash represents cash and cash equivalents where use is limited by legal requirements. These assets represent amounts required by statute to be reserved for various purposes. Restricted

#### **Notes to the Financial Statements**

cash as of year-end includes \$4,176,769 within the governmental funds and \$84,255 in the fiduciary funds.

#### Note 6 CAPITAL ASSETS

General fixed assets are carried at estimated historical cost. The values of these assets, including any donated assets, are measured at the most recent cash or cash equivalent price of the asset as established by an independent appraiser. The most recent appraisal date was June 30, 2020. Maintenance, repairs, and renewals that neither materially add to the value of the property nor appreciably prolong its life are charged to expense as incurred. Any costs related to the asset that are incurred after the appraisal date such as additions, improvements, or replacements are added to the value of the asset if they provide future service potential; otherwise, they are expended in the period of occurrence. Proceeds from dispositions of property are included in income.

Capital asset balances and activity for the year ended June 30, 2021 were as follows:

Beginning			Retirements/	Ending
Balance	A	dditions	Reclassifications	Balance
ed:				
\$ 47,488		-	-	47,488
10,586		94,759	10,586	94,759
58,074		94,759	10,586	142,247
207,950		-	-	207,950
25,785,212		-	-	25,785,212
2,365,615		208,494	117,544	2,456,565
28,358,777		208,494	117,544	28,449,727
143,321		6,599	-	149,920
6,487,368		532,574	-	7,019,942
1,298,972		210,866	114,387	1,395,451
7,929,661		750,039	114,387	8,565,313
e				
\$ 20,487,190	•			\$ 20,026,661
1				
	\$	5,675		
		99,187		
		111,644		
		45		
		533,488		
	\$	750,039	- =	
	Balance  47,488	Balance A  ed: \$ 47,488	Balance Additions  ed:	Balance Additions Reclassifications  ed:

#### **Notes to the Financial Statements**

The district does not have infrastructure assets as defined by GASB publications.

#### Note 7 SHORT-TERM DEBT

The District may issue Revenue Anticipation Notes and Tax Anticipation Notes, in anticipation of the receipt of revenues. These notes are recorded as a liability of the fund that will actually receive the proceeds from the issuance of the notes. The RANs and TANs represent a liability that will be extinguished by the use of expendable, available resources of the fund.

The District may issue budget notes up to an amount not to exceed 5% of the amount of the annual budget during any fiscal year for expenditures for which an insufficient or no provision is made in the annual budget. The budget note must be repaid no later than the close of the second fiscal year succeeding the year in which the note was issued.

The District may issue Bond Anticipation Notes, in anticipation of proceeds from the subsequent sale of bonds. These notes are recorded as current liabilities of the funds that will actually receive the proceeds from the issuance of bonds. State law requires that BANs issued for capital purposes be converted to long-term financing within five years after the original issue date. There was no short-term debt outstanding at yearend.

#### Note 8 LONG-TERM DEBT

Long-term liability balances and activity for the year are summarized below:

Beginning	Addition/	Deletion/	Ending	Due Within
Balance	Issued	Redeemed	Balance	One Year
\$ 270,000	-	30,000	240,000	\$ 35,000
655,000	-	55,000	600,000	60,000
5,895,000	-	680,000	5,215,000	700,000
2,510,000	-	285,000	2,225,000	290,000
1,530,000	-	90,000	1,440,000	90,000
-	-		-	
\$10,860,000	-	1,140,000	9,720,000	\$ 1,175,000
(379, 155)	-	(73,817)	(305, 338)	-
10,480,845	-	1,066,183	9,414,662	1,175,000
435,917	-	72,103	363,814	-
43,000	-	1,000	42,000	-
111,694	-	20,409	91,285	-
2,992,299	356,977	94,034	3,255,242	-
898,329	-	487,710	410,619	-
\$14,962,084	356,977	1,741,439	13,577,622	\$ 1,175,000
	\$ 270,000 655,000 5,895,000 2,510,000 1,530,000 \$ 10,860,000 (379,155) 10,480,845 435,917 43,000 111,694 2,992,299 898,329	\$ 270,000 - 655,000 - 5,895,000 - 2,510,000 - 1,530,000	Balance         Issued         Redeemed           \$ 270,000         - 30,000           655,000         - 55,000           5,895,000         - 680,000           2,510,000         - 285,000           1,530,000         - 90,000            - 1,140,000           (379,155)         - (73,817)           10,480,845         - 1,066,183           435,917         - 72,103           43,000         - 1,000           111,694         - 20,409           2,992,299         356,977         94,034           898,329         - 487,710	Balance         Issued         Redeemed         Balance           \$ 270,000         -         30,000         240,000           655,000         -         55,000         600,000           5,895,000         -         680,000         5,215,000           2,510,000         -         285,000         2,225,000           1,530,000         -         90,000         1,440,000           -         -         -         -           \$10,860,000         -         1,140,000         9,720,000           (379,155)         -         (73,817)         (305,338)           10,480,845         -         1,066,183         9,414,662           435,917         -         72,103         363,814           43,000         -         1,000         42,000           111,694         -         20,409         91,285           2,992,299         356,977         94,034         3,255,242           898,329         -         487,710         410,619

The following is a summary of maturity of bond indebtedness:

#### **Notes to the Financial Statements**

Description of Issue	Issue Date	Final Maturity	Interest Rate	tstanding at ne 30, 2021
Serial bond dated 2013	11/26/13	6/15/28	3.00 - 4.25%	\$ 240,000
Serial bond dated 2015	7/16/15	6/15/30	2.625 - 3.25%	600,000
Refunding bond dated 2015	11/5/15	6/15/28	2.00 - 4.00%	5,215,000
Refunding bond dated 2017	2/1/17	6/15/28	1.50 - 3.00%	2,225,000
DASNY bond dated 2019	6/17/19	6/15/33	5.00%	 1,440,000
				\$ 9,720,000

Principal and interest payments due on bonds payable is as follows:

Fiscal Year

Ending June 30,	Principal	Interest	Premium
2022	\$ 1,175,000	\$ 297,074	\$ 66,522
2023	1,200,000	269,112	60,745
2024	1,225,000	239,638	54,636
2025	1,260,000	207,730	48,066
2026	1,295,000	173,030	40,946
2027 - 2031	3,270,000	294,630	84,727
2032 - 2033	295,000	19,350	8,172
Total	\$ 9,720,000	\$ 1,500,564	\$ 363,814
2027 - 2031 2032 - 2033	3,270,000	294,630 19,350	84,727 8,172

Interest paid on long-term debt during the year was:

\$ 323,501
(13,257)
(72,103)
12,176
73,817
\$ 324,134

Compensated Absences - Compensated absences represent the value of earned and unused portion of the liability for compensated absences.

Debt Limit- Pursuant to the Local Finance Law, the School District has the power to contract indebtedness for any school district purpose authorized by the legislature of the State of New York provided the aggregate principal amount thereof shall not exceed five per centum of the full valuation of the taxable real estate of the School District and subject to certain enumerated deductions such as State aid for building purposes. The Constitutional and statutory method for determining full valuation consist of taking the assessed valuation of taxable real estate for the last completed assessment roll and applying thereto the ratio (equalization rate) which such assessed valuation bears to the full valuation; such ratio is determined by the State Board of

#### **Notes to the Financial Statements**

Real Property Services. The Legislature also is required to prescribe the manner by which such ratio shall be determined by such authority.

The following table sets forth the computation of the debt limit of the School District and its debt contracting margin:

Full Valuation of Taxable Real Property	\$172,896,648
Debt Limit (10% of Full Valuation)	\$ 17,289,665
Outstanding Indebtedness (principal portion)	
Serial Bonds	9,720,000
Total Indebtedness	9,720,000
Net Debt-Contracting Margin	\$ 7,569,665
Percentage of Debt-Contraction Power Exhaused	56.2%

#### Note 9 INTERFUND BALANCES AND EQUITY

	Receivable	Payable	Revenue	Expense
General Fund	\$ 1,442,393	1,024,692	\$ -	123,278
School Food Service Fund	-	56,747	-	-
Special Aid Fund	122,102	229,857	5,533	-
Library Fund	220	-		
Capital Projects Fund	-	203,589	117,745	-
Debt Service Fund	362,891	-	-	-
Total Government activities	1,927,606	1,514,885	123,278	123,278
Custodial	4,548	417,269		
Total	\$ 1,932,154	1,932,154	\$ 123,278	123,278

All interfund payables are expected to be repaid within one year.

#### Note 10 PENSION PLANS

General information: The District participates in the New York State Teachers' Retirement System (TRS) and the New York State and Local Employees' Retirement System (ERS). These are cost-sharing multiple employer public employee retirement systems. The Systems offer a wide range of plans and benefits, which are related to years of service and final average salary, vesting of retirement benefits, death, and disability.

Provisions and administration: A 10-member Board of Trustees of the New York State Teachers' Retirement Board administers TRS. TRS provides benefits to plan members and beneficiaries as authorized by the Education Law and the New York State Retirement and Social Security Law (NYSRSSL). Membership is mandatory and automatic for all full-time teachers, teaching assistants, guidance counselors and administrators employed in New York Public Schools and BOCES who elected to participate in TRS. Once a public employer electsto participate in the System, the election

#### **Notes to the Financial Statements**

isirrevocable. The New York State Constitution provides that pension membership is a contractual relationship and plan benefits cannot be diminished or impaired. Benefits can be changed for future members only by enactment of a State statute. TRS issues a publicly available financial report that contains financial statements and required supplementary information. The report may be obtained by writing to NYSTRS, 10 Corporate Woods Drive, Albany, New York 12211-2395 or by referring to the TRS Comprehensive Annual Financial report, which can be found on the System's website at www.nystrs.org.

ERS provides retirement benefits as well as death and disability benefits. The net position of the System is held in the New York State Common Retirement Fund (the Fund), which was established to hold all net assets and record changes in plan net position allocated to the System. The Comptroller of the State of New York serves as the trustee of the Fund and is the administrative head of the System. NYSRSSL govern obligations of employers and employees to contribute, and benefits to employees. Once a public employer elects to participate in the System, the election is irrevocable. The New York State Constitution provides that pension membership is a contractual relationship and plan benefits cannot be diminished or impaired. Benefits can be changed for future members only by enactment of a State statute. The District also participates in the Public Employees' Group Life Insurance Plan (GLIP), which provides death benefits in the form of life insurance. The System is included in the State's financial report as a pension trust fund. ERS issues a publicly available financial report that includes financial statements and required supplementary information. That report may be obtained by writing to NYSERS, Office of the State Comptroller, 110 State Street, Albany, New York 12244 or by referring to the ERS Comprehensive Annual Report, which can be found at www.osc.state.ny.us/retire/publications/index.php.

Funding policies: The Systems are noncontributory except for employees who joined after July 27, 1976, who contribute 3 percent of their salary for the first ten years of membership, and employees who joined on or after January 1, 2010 who generally contribute 3.0% to 3.5% of their salary for their entire length of service. In addition, employee contribution rates under ERS tier VI vary based on a sliding salary scale. For TRS, contribution rates are established annually by the New York State Teachers' Retirement Board pursuant to Article 11 of the Education Law. For ERS, the Comptroller annually certifies the actuarially determined rates expressly used in computing the employers' contributions for the ERS' fiscal year ended March 31. The District paid 100% of the required contributions as billed by the TRS and ERS for the current year and each of the two preceding years.

The District's share of the required contributions, based on covered payroll paid for the District's year ended June 30, was:

Contributions		ERS	TRS
2021	\$	160,926	\$ 221,748
2020		162,863	259,804
2019	161,068		233,603

ERS has provided additional disclosures through entities that elected to participate in Chapter 260, 57, and 105.

Since 1989, the ERS billings have been based on Chapter 62 of the Laws of 1989 of the State of New York. This legislation requires participating employers to make payments on a current basis, while amortizing existing unpaid amounts relating to the System's fiscal years ending March 31, 1988 and 1989 over a 17-year period, with an 8.75% interest factor added. Local governments were given the option to prepay this liability, which the District exercised. As a result, the total unpaid liability at the end of the year was \$-0-.

PENSION LIABILITIES, PENSION EXPENSE, AND DEFERED OUTFLOWS OF RESOURCES AND DEFERED INFLOWS OF RESOURCES RELATED TO PENSIONS

#### **Notes to the Financial Statements**

At June 30, 2021, the District reported the following asset/(liability) for its proportionate share of the net pension asset/(liability) for each of the Systems. The net pension asset/(liability) was measured as of March 31, 2021 for ERS and June 30, 2020 for TRS. The total pension asset/(liability) used to calculate the net pension asset/(liability) was determined by an actuarial valuation. The District's proportion of the net pension asset/(liability) was based on a projection of the District's long-term share of contributions to the Systems relative to the projected contributions of all participating members, actuarially determined. This information was provided by the ERS and TRS Systems in reports provided to the District.

	ERS	TRS
Measurement date	3/31/2021	6/30/2020
Actuarial valuation date	4/1/2020	6/30/2019
Investment rate	5.9%	7.10%
Salary scale	4.4%	1.9 - 4.72%
Decrement tables	April 1, 2015 -	July 1, 2009 -
	March 31, 2020	June 30, 2014
Inflation rate	2.7%	2.20%

For the year ended June 30, 2021, the District's recognized pension expense of \$160,926 for ERS and the actuarial value \$221,748 for TRS. At June 30, 2021 the District's reported deferred outflows of resources and deferred inflows of resources related to pensions from the following sources:

	Deferred Outflows of Resources			Deferred Inflows o Resources				
		ERS		TRS		ERS		TRS
Differences between expected								
and actual experience	\$	38,564	\$	357,018	\$	-	\$	20,882
Changes of assumptions		580,597		515,344		10,950		183,693
Net difference between projected and								
actual earnings on pension plan investments		-		266,108		907,075		-
Changes in proportion and differences								
between the District's contributions and								
proportionate share of contributions		58,344		22,441		27,061		11,443
District's contributions subsequent to								
the measurement date		-		221,748		-		_
	\$	677,505	\$	1,382,659	\$	945,086	\$	216,018

District contributions subsequent to the measurement date which will be recognized as a reduction of the net pension liability in the year ended June 30, 2021. Other amounts reported as deferred outflows of resources and deferred inflows of resources related to pensions will be recognized in pension expense as follows:

#### **Notes to the Financial Statements**

	ERS	TRS
Year ended:		
2021	\$ -	\$ 384,305
2022	(39,765)	324,248
2023	(9,371)	268,479
2024	(44,819)	165,124
2025	(173,626)	6,432
Thereafter	-	18,053

#### **ACTUARIAL ASSUMPTIONS**

The total pension liability as of the measurement date was determined by using an actuarial valuation as noted in the table below, with update procedures used to roll forward the total pension liability to the measurement date. The actuarial valuations used the following actuarial assumptions:

Significant actuarial assumptions used in the valuations were as follows:

	ERS	TRS
Measurement date	3/31/2021	6/30/2020
Actuarial valuation date	4/1/2020	6/30/2019
Investment rate	5.9%	7.10%
Salary scale	4.4%	1.9 - 4.72%
Decrement tables	April 1, 2015 -	July 1, 2009 -
	March 31, 2020	June 30, 2014
Inflation rate	2.7%	2.20%

For ERS, annuitant mortality rates are based on April 1, 2015 – March 31, 2020 System's experience with adjustments for mortality improvements based on MP-2014. For TRS, annuitant mortality rates are based on July 1, 2009 – June 30, 2014 System's experience with adjustments for mortality improvements based on Society of Actuaries Scale AA.

For ERS, the actuarial assumptions used in the April 1, 2020 valuation are based on the results of an actuarial experience study for the period April 1, 2010 – March 31, 2015. For TRS, the actuarial assumptions used in the June 30, 2015 valuation are based on the results of an actuarial experience study for the period July 1, 2009 – June 30, 2014.

The long-term rate of return on pension plan investments was determined using a building block method in which best estimate ranges of expected future real rates of return (expected returns net of investment expense and inflation) are developed for each major asset class. These ranges are combined to produce the long term expected rate of return by weighting the expected future real rates of return by each the target asset allocation percentage and by adding expected inflation. Best estimates of the arithmetic real rates of return for each major asset class included in the target asset allocation are summarized below:

#### **Notes to the Financial Statements**

	ERS	TRS
Measurement date	3/31/2021	6/30/2020
Asset Type:		
Domestic equities	4.1%	7.1%
International equities	6.3%	7.7%
Global equity	n/a	7.4%
Private equity	6.8%	10.4%
Real estate equity	5.0%	6.8%
Credit	3.6%	n/a
Opportunistic portfolio	4.5%	n/a
Real assets	6.0%	n/a
Domestic fixed income	n/a	1.8%
Global fixed income	n/a	1.0%
Bonds and mortgages	0.8%	n/a
High-yield fixed income	n/a	3.9%
Cash	0.5%	0.7%
Inflation-indexed bonds	n/a	n/a
Private debt	n/a	5.2%
Real estate debt	n/a	3.6%

#### DISCOUNT RATE

The discount rate used to calculate the total pension liability was 5.9% for ERS and 7.1% for TRS. The projection of cash flows used to determine the discount rate assumes that contributions form plan members will be made at the current contribution rates and that contributions from employers will be made at statutorily required rates, actuarially. Based upon the assumptions, the Systems' fiduciary net position was projected to be available to make all projected future benefit payments of current plan members. Therefore the long term expected rate of return on pension plan investments was applied to all periods of projected benefit payments to determine the total pension liability.

## SENISITIVITY OF THE PROPORTIONATE SHARE FO THE NET PENSION LIABILITY TO THE DISCOUNT RATE ASSUMPTION

The following presents the District's proportionate share of the net pension liability calculated using the discount rate of 5.9% for ERS and 7.1% for TRS, as well as what the District's proportionate share of the net pension asset/(liability) would be if it were calculated using a discount rate that is 1-percentagepoint lower (4.9% for ERS and 6.1% for TRS) or 1-percentagepoint higher (6.9% for ERS and 8.1% for TRS) than the current rate :

#### **Notes to the Financial Statements**

ERS	1% Decrease (4.9%)	Current Assumption (5.9%)	1% Increase (6.9%)		
Employer's proportionate share of the net pension asset (liability)	\$ (876,453)	\$ (3,158)	\$ 802,225		
TRS	1% Decrease (6.1%)	Current Assumption (7.1%)	1% Increase (8.1%)		
Employer's proportionate share of the net pension asset (liability)	\$ (2,573,792)	\$ (407,461)	\$ 1,410,640		

#### PENSION PLAN FIDUCIARY NET POSITION

The components of the current-year net pension asset/(liability) of the employers as of the respective valuation dates, were as follows:

	(Dollars in Thousands)					
		ERS		TRS		Total
Valuation date		4/1/2020		6/30/2019		
Employers' total pension liability	\$	220,680,157	\$	123,242,776	\$	343,922,933
Plan Net Position		220,580,583		120,479,505		341,060,088
Employers' net pension asset/(liability)	\$	99,574	\$	2,763,271	\$	2,862,845
Ratio of plan net position to the						
Employers' total pension asset/(liability)		99.95%		97.76%		99.17%

#### PAYABLES TO THE PENSION PLAN

For ERS, employer contributions are paid annually based on the System's fiscal year which ends on March 31st. Accrued retirement contributions as of June 30, 2021 represent the projected employer contribution for the period of April 1, 2021 through June 30, 2021 based on paid ERS wages multiplied by the employer's contribution rate, by tier. Accrued retirement contributions as of June 30, 2021 amounted to \$45,244.

For TRS, employer and employee contributions for the fiscal year ended June 30, 2021 are paid to the System in September, October and November 2021 through a state aid intercept. Accrued retirement contributions as of June 30, 2021 represent employee and employer contributions for the fiscal year ended June 30, 2021 based on paid TRS wages multiplied by the employer's contribution rate, by tier and employee contributions for the fiscal year as reported to the TRS System. Accrued retirement contributions as of June 30, 2021 amounted to \$239,312.

#### Note 11 POST-EMPLOYMENT BENEFITS

The District provides post- employment coverage to retired employees in accordance with the provisions of various employment contracts. The benefit levels, employee contributions and employer contributions are governed by the District's contractual agreements.

#### **Notes to the Financial Statements**

## **Summary of Plan Provisions**

Eligibility - Employees are eligible for lifetime retiree health benefits once they are eligible to retire under the respective rules of the New York State and Local Employees Retirement System (ERS) and the New York State Teachers Retirement System (TRS), as well as the provisions of the District' agreements with its employees. Below are the required years of service to qualify for retiree health benefits applicable to District employees:

- Teachers and support staff: All years of service.
- Individual contracts: 15 years of service.
- Superintendent: 20 years of service.
- Principal and Instructional support services: 25 years of service.

Spouse benefits – Employees are allowed to elect spousal coverage at retirement.

*District subsidy* – The District subsidizes pre-Medicare medical and prescription drug coverage as a percentage of premiums depending on employee group and hire date. Subsidies range from 80-100% for single coverage and 45-100% for family coverage.

Employees Covered by Benefit Terms – At June 30, 2021, the following employees were covered by the benefit terms:

Actives	86
Retirees	12
	08

## **Total OPEB Liability**

The District's total OPEB liability of \$3,255,242 was measured as of December 31, 2020 and was determined by an actuarial valuation as of January 1, 2019.

Actuarial Assumptions and Other Inputs – The total OPEB liability in the June 30, 2021 actuarial valuation was determined using the following actuarial assumptions and other inputs, applied to all periods included in the measurement, unless otherwise specified:

#### **Discount Rate:**

A discount rate of 2.12% was used based on the Bond Buyer General Obligation 20-Bond Municipal Index as of December 31, 2020.

Since the OPEB plan is not funded, the selection of the discount rate is consistent with the GASB 75 standards discounting unfunded liabilities based on a yield or index rate for 20-year, tax exempt general obligation municipal bonds with an average rating of AA/Aa or higher.

#### Inflation

2.40%

#### **Medical Trend:**

5.4% initially scaling down to 3.94% over 55 years.

#### **Notes to the Financial Statements**

Changes in	Total	OPEB	Liability	1
------------	-------	------	-----------	---

	Jui	ne 30, 2021
Total OPEB Liability Beginning of Year	\$	2,992,299
Changes in total OPEB Liability:		
Service cost		162,041
Interest		85,149
Differences between expected and actual experience		(142,166)
Effect of assumptions changes or inputs		251,953
Benefit payments		(94,034)
Total OPEB Liability End of Year	\$	3,255,242

Sensitivity of the Total OPEB Liability to Changes in the Discount Rate – The following presents the total OPEB liability of the District, as well as what the District's total OPEB liability would be if it were calculated using a discount rate that is 1 percentage point lower (1.1 percent) or 1 percentage point higher (2.12 percent) than the current discount rate:

		Discount Rate	
	1%	Baseline	_
	Decrease	Rate 2.12%	1% Increase
Total OPEB Liability	\$ 3,735,572	\$ 3,255,242	\$ 2,863,343

## OPEB Expense and Deferred Outflows of Resources and Deferred Inflows of Resources Related to OPEB

For the year ended June 30, 2021, the District recognized OPEB expense of \$309,683. At June 30, 2021, the District reported deferred outflows of resources and deferred inflows of resources related to OPEB from the following sources:

		Deferred		Deferred
	Οι	utflows of	lr	nflows of
	Re	esources	R	esources
Differences between expected and actual experience	\$	87,058	\$	126,370
Changes of assumptions		683,123		60,396
	\$	770,181	\$	186,766

Amounts reported as deferred outflows of resources and deferred inflows of resources related to OPEB will be recognized in OPEB expense as follows:

Fiscal Year Ending June 30,	Amount
2022	\$ 62,493
2023	62,493
2024	62,493
2025	62,493
2026	62,493
Thereafter	270,950
	\$ 583,415

#### **Notes to the Financial Statements**

#### Note 12 RISK MANAGEMENT

The District is exposed to various risks of loss related to torts, theft, damage, injuries, errors and omissions, natural disasters, and other risks. These risks are covered by commercial insurance purchased from independent third parties. Settled claims from these risks have not exceeded commercial insurance coverage for the past two years.

#### **Note 13 CONTINGENCIES AND COMMITMENTS**

#### Potential Grantor Liability:

The District has received grants, which are subject to audit by agencies of the State and Federal governments. Such audits may result in disallowances and a request for a return of funds. Based on prior audits, the district's administration believes disallowances, if any, will be immaterial.

#### Contingent Liability for Sick Leave:

The District does not accrue a liability for accumulating, non-vesting sick leave, since payment is based on an uncontrollable future event (sickness).

#### Potential Liability to New York State:

The District has receives state aid revenue sharing and grants, which are subject to audit by New York State Comptroller's Office. Such audits may result in adjustments to revenues. Based on prior audits, the district's administration believes any adjustments will be immaterial.

#### Note 14 EXCESS OF ACTUAL EXPENDITURES OVER BUDGET

None of the funds had an excess of actual expenditures over budget for the year.

#### **Note 15 DONOR RESTRICTED ENDOWMENTS**

The District administers endowment funds, which are restricted by the donor for the purposes of student scholarships. Donor-restricted endowments are \$80,585 and are reported at fair value. The amount of donor-restricted endowments that is available for authorization for expenditure by the District is \$84,255. The District authorizes expenditures from donor-restricted endowments in compliance with the wishes expressed by the donors.

#### Note 16 RESTATEMENT FOR CHANGE IN ACCOUNTING PRINCIPLE

During the year ended June 30, 2021, the District adopted the provisions of Governmental Accounting Standards Board (GASB) Statement 84, *Fiduciary Activities*. This pronouncement requires restatement of the June 30, 2020 net position of the government activities as follows:

Net position, June 30, 2020 as previously reported	\$ 12,800,922
Effect of GASB 84 implementation	92,309
Net position, June 30, 2020 as restated	\$ 12,893,231

The pronouncement also requires the restatement of June 30, 2020 fund balance of the following funds:

	Ger	neral Fund	Custo	odial Fund
Fund balance, June 30, 2020 as previously reported	\$	4,522,633	\$	-
Effect of GASB 84 implementation		92,309		17,950
Fund balance, June 30, 2020 as restated	\$	4,614,942	\$	17,950

#### **Notes to the Financial Statements**

#### **Note 17 TAX ABATEMENTS**

The District does not have any property tax abatement agreements in place as of June 30, 2021. The District is not subject to any tax abatement agreements entered into by other governmental entities as of June 30, 2021.

## **Note 18 SUBSEQUENT EVENTS**

The District has evaluated subsequent events through the issuance date of the financial statements. None were considered material to the issued financial statements.



# Schedule of Revenues, Expenditures and Changes in Fund Balance - Budget (non-GAAP basis) and Actual – General Fund For the year ended June 30, 2021

	Original Budget	Final Budget	(Bud	Actual dgetary Basis)	Varia	al Budget ance With tary Actual
REVENUES	 _			_	,	_
Local Sources						
Real property taxes	\$ 2,782,401	\$ 2,782,401	\$	2,374,454	\$	(407,947)
Other tax items	7,000	7,000		414,458		407,458
Charges for services	2,000	2,000		36,911		34,911
Use of money and property	25,704	25,704		2,139		(23,565)
Sale of property and compensation for loss	0	0		107		107
Miscellaneous	 125,000	 182,049		210,874		28,825
Total Local Sources	2,942,105	2,999,154		3,038,943		39,789
Otata Oassas	0.074.007	0.074.007		0.500.400		(405 570)
State Sources	6,974,007	6,974,007		6,568,429		(405,578)
Federal Sources	 0	 190,868		158,787		(32,081)
Total Revenues	9,916,112	10,164,029		9,766,159		(397,870)
OTHER FINANCING COURCES						
OTHER FINANCING SOURCES Transfers from other funds	1E 000	15 000				
	15,000	15,000		-		
Appropriated reserves	275 000	151,084		-		
Appropriated fund balance	 275,000	 275,000				
Total Other Financing Sources	290,000	441,084		-		
Total Revenues & Other Financing Sources	\$ 10,206,112	\$ 10,605,113	\$	9,766,159		

# Schedule of Revenues, Expenditures and Changes in Fund Balance - Budget (non-GAAP basis) and Actual – General Fund For the year ended June 30, 2021

	Original Budget	Final Budget	Actual (BudgetaryBasis)	Year-end	Final Budget Variance With Budgetary Actual and Encumbrances
EXPENDITURES	Duaget	Budget	(Dudgetary Dasis)	Liteambranees	and Endamplances
General Support					
Board of education	\$ 21,720	\$ 22,190	\$ 11,605	\$ -	\$ 10,585
Central administration	160,192	193,500	157,129	-	36,371
Finance	146,917	154,685	138,955	-	15,730
Staff	47,803	51,006	40,525	-	10,481
Central services	947,900	1,054,817	851,596	6,955	196,266
Special items	138,900	218,612	214,227		4,385
Total General Support	1,463,432	1,694,810	1,414,037	6,955	273,818
Instruction					
Instruction, administration					
and improvement	201,047	196,047	190,980	-	5,067
Teaching - regular school	1,940,085	1,972,295	1,751,483	3,615	217,197
Programs for children with					
handicapping conditions	1,439,880	1,346,049	1,024,582	-	321,467
Occupational education	250,000	248,912	218,899	-	30,013
Teaching - special school	4,715	68,690	67,737	-	953
Instructional media	243,673	285,725	258,257	240	27,228
Pupil services	405,996	411,323	293,547	8,728	109,048
Total Instruction	4,485,396	4,529,041	3,805,485	12,583	710,973
Pupil Transportation	598,843	722,821	496,810	2,613	223,398
Community services	6,098	6,098	4,043	-	2,055
Employee Benefits	1,985,925	1,985,925	1,842,830	-	143,095
Debt Service Principal	1,140,000	1,140,000	1,140,000	-	-
Debt Service Interest	378,501	378,501	323,501		55,000
Total Expenditures	10,058,195	10,457,196	9,026,706	22,151	1,408,339
OTHER FINANCING USES					
Transfers to other funds	147,917	147,917	123,278		24,639
Total Other Financing Uses	147,917	147,917	123,278		24,639
Total Expenditures and Other Uses	\$10,206,112	\$10,605,113	\$ 9,149,984	\$ 22,151	\$ 1,432,978
Net change in fund balances			616,175		
Fund balance - beginning			4,522,633		
• •					
Restatement - GASB 84			92,309		
Fund balance - ending			\$ 5,231,117		

## Changes in Total OPEB Liability and Related Ratios For the year ended June 30, 2021

	(	6/30/2021	6/30/2020	6/30/2019	6/30/2018
Total OPEB Liability Beginning of Year		2,992,299 \$	2,393,098	\$ 2,149,303	\$ 2,115,646
Changes in total OPEB Liability:					
Service cost		162,041	51,247	92,606	95,311
Interest		85,149	42,329	85,872	75,740
Differences between expected and actual experience		(142, 166)	100,804	-	-
Effect of assumptions changes or inputs		251,953	427,867	111,757	(83,538)
Benefit payments		(94,034)	(23,046)	(46,440)	(53,856)
Total OPEB Liability End of Year	\$	3,255,242 \$	2,992,299	\$ 2,393,098	\$ 2,149,303
Covered payroll	\$	3,644,504 \$	3,464,493	\$ 3,351,388	\$ 3,348,477
Net OPEB Liability as a percentage of Covered payroll		89.32%	86.37%	71.41%	64.19%

#### Note:

The District does not have assets accumulated in a trust that meets the criteria in paragraph 4 of GASB Statement No. 75 Accounting and Financial Reporting for Postemployment Benefits Other than Pensions to pay OPEB benefits. The District currently contributes enough money to the plan to satisfy current obligations on a pay-as-you-go basis.


Ten years of historical information will not be available upon implementation. An additional year of historical information will be added each year subsequent to the year of implementation until 10 years of historical data is available.

## Schedule of District's Proportionate Share of Net Pension Liability For the Year Ended June 30, 2021

NYSLRS PENSION PLAN								
	6/30/2021	6/30/2020	6/30/2019	6/30/2018	6/30/2017		6/30/2016	6/30/2015
District's proportion of the net pension								
liability (asset)	0.0032%	0.0034%	0.0036%	0.0035%	0.0034%		0.0037%	0.0038%
District's proportionate share of the net								
pension liability (asset)	\$ 3,158	\$ 898,329	\$ 253,899	\$ 112,693	\$ 316,787	\$	589,623	\$ 128,546
District's covered-employee payroll	\$ 1,102,233	\$ 1,081,725	\$ 1,052,732	\$ 977,594	\$ 931,723	\$	989,984	\$ 971,677
District's proportionate share of the net								
pension liability (asset) as a percentage of								
its covered-employee payroll	0.29%	83.05%	24.12%	11.53%	31.43%		59.56%	13.23%
Plan fiduciary net position as a percentage								
of total pension liability	99.95%	86.39%	96.30%	98.24%	94.70%		90.70%	97.90%
TRS PENSION PLAN								
	 6/30/2021	6/30/2020	6/30/2019	6/30/2018	6/30/2017		6/30/2016	6/30/2015
District's proportion of the net pension								
liability (asset)	0.0147%	0.0147%	0.0146%	0.0149%	0.0152%		0.0150%	0.0150%
District's proportionate share of the net								
pension liability (asset)	\$ 407,461	\$ (380,770)	\$ (264,620)	\$ (113,464)	\$ 163,281	\$ (	(1,554,363)	\$ (1,667,822)
District's covered-employee payroll	\$ 2,502,799	\$ 2,446,365	\$ 2,383,704	\$ 2,365,520	\$ 2,352,466	\$	2,247,912	\$ 2,211,643
District's proportionate share of the net								
pension liability (asset) as a percentage of								
its covered-employee payroll	16.28%	-15.56%	-11.10%	-4.80%	6.94%		-69.15%	-75.41%
Plan fiduciary net position as a percentage								
of total pension liability	97.76%	102.17%	101.50%	100.66%	99.01%		110.46%	111.50%

## Schedule of District's Contributions For the year ended June 30, 2021

NYSLRS PENSION PLAN									
		6/30/2021	6	6/30/2020	6/30/2019	6/30/2018	6/30/2017	6/30/2016	6/30/2015
Contractually required contribution	\$	160,926	\$	162,863	\$ 161,068	\$ 151,527	\$ 144,417	\$ 174,699	\$ 191,197
Contributions in relation to the									
contractually required contribution	\$	160,926	\$	162,863	\$ 161,068	\$ 151,527	\$ 144,417	\$ 174,699	\$ 191,197
Contribution deficiency (excess)	\$	-	\$	-	\$ -	\$ -	\$ -	\$ -	\$ 
District's covered-employee payroll	\$ 1	,102,233	\$ 1,	,081,725	\$ 1,052,732	\$ 977,594	\$ 931,723	\$ 989,984	\$ 971,677
Contributions as a percentage of									
covered-employee payroll		14.60%		15.06%	15.30%	15.50%	14.33%	17.65%	19.68%
TRS PENSION PLAN									
		6/30/2021	6	6/30/2020	6/30/2019	6/30/2018	6/30/2017	6/30/2016	6/30/2015
Contractually required contribution  Contributions in relation to the	\$	221,748	\$	259,804	\$ 233,603	\$ 277,239	\$ 311,937	\$ 394,059	\$ 359,392
contractually required contribution	\$	221,748	\$	259,804	\$ 233,603	\$ 277,239	\$ 311,937	\$ 394,059	\$ 359,392
Contribution deficiency (excess)	\$	-	\$	-	\$ -	\$ -	\$ -	\$ -	\$ -
District's covered-employee payroll	\$ 2	,502,799	\$ 2,	,446,365	\$ 2,383,704	\$ 2,365,520	\$ 2,352,466	\$ 2,247,912	\$ 2,211,643
Contributions as a percentage of covered-employee payroll		8.86%		10.62%	9.80%	11.72%	13.26%	17.53%	16.25%
obvoida diripidy do payroli		0.0070		10.02/0	3.0070	11.12/0	10.2070	17.00/0	10.20/0



## Schedule of Change from Original Budget to Revised Budget And Section 1318 of Real Property Tax Law Limit Calculation For the year ended June 30, 2021

Change from Adpoted Budget to Revised Budget	
Adopted Budget	\$ 10,206,112
Add: Prior year's encumbrances	 10,685
Original Budget	10,216,797
Budget revision:	
Capital Reserve Appropriations	117,733
Tax Certiorari Reserve Appropriations	22,666
CARES Act Grant	190,868
Student Activities	 57,049
Final budget	\$ 10,605,113
Next year's budget is a voter approved budget of	\$ 10,242,847
Section 1318 of Real Property Tax Law Limit Calculation	
General Fund Fund Balance Subject to Section 1318 of Real Property Tax Law *	
Subsequent year's voter-approved budget	\$ 10,242,847
Maximum allowed percentage	 4%
Limit of unexpended surplus funds	\$ 409,714
General fund balance	
Restricted	\$ 3,626,885
Assigned	310,533
Unassigned	 1,293,699
Total governmental - general fund balance	\$ 5,231,117
Less:	
Restriced not subject to the law	\$ (3,626,885)
Appropriated for subsequent year's budget in assigned	(288,382)
Encumbrances included in assigned	 (22,151)
	(3,937,418)
General fund balance subject to limit	\$ 1,293,699
	 10.0000/

12.630%

Calculated actual precentage

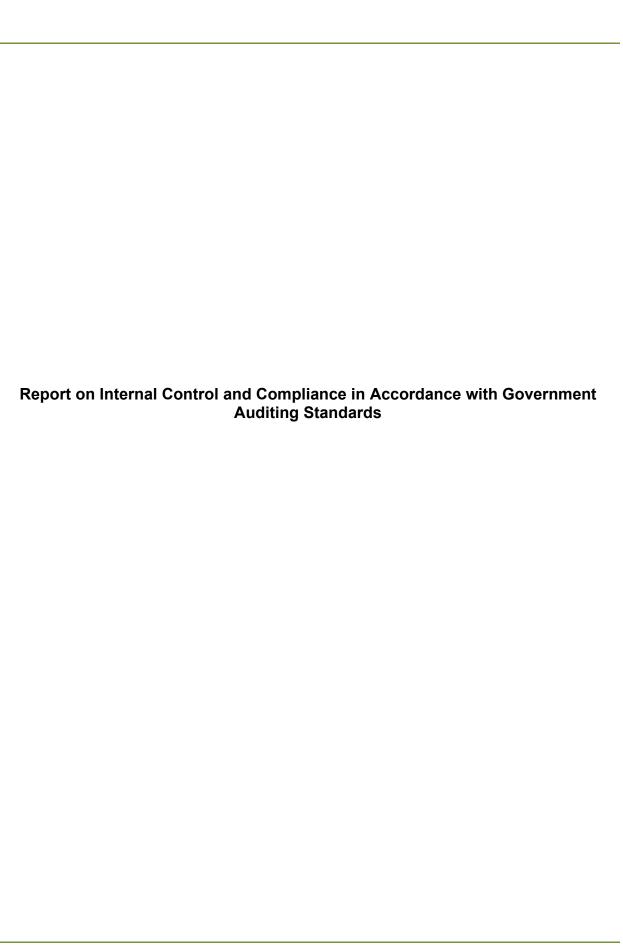
## Schedule of Project Expenditures-Capital Projects Fund For the year ended June 30, 2021

		Original	Revised	Prior	Current		U	nexpended	
	Α	ppropriation	Appropriation	Years	Year	Total		Balance	
PROJECT TITLE									
Building Project 2022	\$	3,500,000	3,500,000	-	31,143	31,143	\$	3,468,857	
Fire Dampers 2020-21		100,000	100,000	-	94,760	94,760		5,240	
Water Heater System 2021-22		100,000	100,000		137	137		99,863	
Sports Field 2020		10,586	10,586	10,586	5,487	16,073		(5,487)	
	\$	3,710,586	3,710,586	10,586	131,527	142,113	\$	3,568,473	

		Methods of Financing										
	Proceeds of	Federal and	Local		E	Balance						
	Obligations	State Aid	Sources	Total	(	6/30/21						
PROJECT TITLE												
Building Project 2022	\$ -	-	-	-	\$	(31,143)						
Fire Dampers 2020-21			94,760	94,760		-						
Water Heater System 2021-22				-		(137)						
Sports Field 2020			10,585	10,585		(5,488)						
	\$ -		105,345	105,345	\$	(36,768)						

## Invested in Capital Assets, Net of Related Debt June 30, 2021

Capital assets, net		\$ 20,026,661
Add: Bond issuance cost - prepaid insurance Defeasance loss	6,430 298,908	305.338
Deduct:		300,330
Unamortized bond premiums	363,814	
Short-term portion of bonds payable	1,175,000	
Long-term portion of bonds payable	8,545,000	10,083,814
Investment in capital assets, net of related debt		\$ 10,248,185



# CWYNAR, FARROW & LOCKE, CPAs

43 S Broad Street Norwich, New York 13815 (607) 334-3838 voice (607) 441-1101 fax www.Cwynar.com

# INDEPENDENT AUDITOR'S REPORT ON INTERNAL CONTROL OVER FINANCIAL REPORTING AND ON COMPLIANCE AND OTHER MATTERS BASED ON AN AUDIT OF FINANCIAL STATEMENTS PERFORMED IN ACCORDANCE WITH GOVERNMENT AUDITING STANDARDS

To the Board of Education Laurens Central School District Laurens, NY

We have audited, in accordance with the auditing standards generally accepted in the United States of America and the standards applicable to financial audits contained in *Government Auditing Standards* issued by the Comptroller General of the United States, the financial statements of the governmental activities, each major fund, and the aggregate remaining fund information of Laurens Central School District as of and for the year ended June 30, 2021, which collectively comprise the School District's basic financial statements and have issued our report thereon dated October 29, 2021.

#### **Internal Control Over Financial Reporting**

In planning and performing our audit of the financial statements, we considered Laurens Central School District's internal control over financial reporting (internal control) to determine the audit procedures that are appropriate in the circumstances for the purpose of expressing our opinions on the financial statements, but not for the purpose of expressing an opinion on the effectiveness of Laurens Central School District's internal control. Accordingly, we do not express an opinion on the effectiveness of Laurens Central School District's internal control.

A deficiency in internal control exists when the design or operation of a control does not allow management or employees, in the normal course of performing their assigned functions, to prevent, or detect and correct, misstatements on a timely basis. A material weakness is a deficiency, or a combination of deficiencies, in internal control, such that there is a reasonable possibility that a material misstatement of the entity's financial statements will not be prevented or detected and corrected on a timely basis. A significant deficiency is a deficiency, or a combination of deficiencies, in internal control that is less severe than a material weakness, yet important enough to merit attention by those charged with governance.

Our consideration of internal control was for the limited purpose described in the first paragraph of this section and was not designed to identify all deficiencies in internal control that might be material weaknesses or, significant deficiencies. Given these limitations, during our audit we did not identify any deficiencies in internal control that we consider to be material weaknesses. However, material weaknesses may exist that have not been identified.

## **Compliance and Other Matters**

As part of obtaining reasonable assurance about whether Laurens Central School District's financial statements are free of material misstatement, we performed tests of its compliance with certain provisions of laws, regulations, contracts, and grant agreements, noncompliance with which could have a direct and material effect on the determination of financial statement amounts. However, providing an opinion on compliance with those provisions was not an objective of our audit, and accordingly, we do not express such an opinion. The results of our tests disclosed no instances of noncompliance or other matters that are required to be reported under *Government Auditing Standards*.

## **Purpose of this Report**

The purpose of this report is solely to describe the scope of our testing of internal control and compliance and the results of that testing, and not to provide an opinion on the effectiveness of the entity's internal control or on compliance. This report is an integral part of an audit performed in accordance with *Government Auditing Standards* in considering the entity's internal control and compliance. Accordingly, this communication is not suitable for any other purpose.

October 29, 2021

Norwich, New York

Curynar, Farrow & Looke, CPA



Norwich, New York 13815 (607) 334-3838 voice (607) 441-1101 fax www.Cwynar.com

#### Independent Auditors' Report

Board of Education Extraclassroom Activity Funds of Laurens Central School District

We have audited the accompanying financial statements of the Extraclassroom Activity Funds of Laurens Central School District (a New York State School District), which comprise the statement of assets, liabilities, and fund equity—cash basis as of June 30, 2021 and the related statement of cash receipts and disbursements—cash basis for the year then ended, and the related note to the financial statements.

#### Management's Responsibility for the Financial Statements

Management is responsible for the preparation and fair presentation of these financial statements in accordance with the cash basis of accounting as described in Note 1; this includes determining that the cash basis of accounting is an acceptable basis for the preparation of the financial statements in the circumstances. Management is also responsible for the design, implementation, and maintenance of internal control relevant to the preparation and fair presentation of financial statements that are free from material misstatement, whether due to fraud or error.

#### **Auditor's Responsibility**

Our responsibility is to express an opinion on these financial statements based on our audit. We conducted our audit in accordance with auditing standards generally accepted in the United States of America. Those standards require that we plan and perform the audit to obtain reasonable assurance about whether the financial statements are free from material misstatement.

An audit involves performing procedures to obtain audit evidence about the amounts and disclosures in the financial statements. The procedures selected depend on the auditor's judgment, including the assessment of the risks of material misstatement of the financial statements, whether due to fraud or error. In making those risk assessments, the auditor considers internal control relevant to the entity's preparation and fair presentation of the financial statements in order to design audit procedures that are appropriate in the circumstances, but not for the purpose of expressing an opinion on the effectiveness of the entity's internal control. Accordingly, we express no such opinion. An audit also includes evaluating the appropriateness of accounting policies used and the reasonableness of significant accounting estimates made by management, as well as evaluating the overall presentation of the financial statements.

We believe that the audit evidence we have obtained is sufficient and appropriate to provide a basis for our audit opinion.

## **Basis for Qualified Opinion**

Due to the fact that accounting controls generally are not exercised by students over cash receipts at the point of collection to the time of submission to the central treasurer, it was impracticable to extend our audit of such receipts beyond amounts recorded.

#### **Qualified Opinion**

In our opinion, except for the effects of any adjustments which might have resulted had the cash collections referred to above been susceptible to satisfactory audit tests, the financial statements referred to above present fairly, in all material respects, the assets, liabilities, and net assets of the Extraclassroom Activity Funds of Laurens Central School District as of June 30, 2021, and its support, revenue, and expenses for the year then ended in accordance with the cash basis of accounting as described in Note 1.

## **Extraclassroom Activity Funds of Laurens Central School District Independent Auditors' Report** (continued)

## **Basis of Accounting**

We draw attention to Note 1 of the financial statements, which describes the basis of accounting. The financial statements are prepared on the cash basis of accounting, which is a basis of accounting other than accounting principles generally accepted in the United States of America. Our opinion is not modified with respect to that matter.

Congrue, Farm & Lake, CPA-October 29, 2021

# Extra Classroom Activity Funds Statement of Assets and Liabilities Arising from Cash Transactions June 30, 2021

ASSETS	
Restricted Cash	\$ 86,677
LIABILITIES AND FUND BALANCE	
Sales tax payable	881

85,796

86,677

\$

Fund Balance

# Extra Classroom Activity Funds Statement of Revenues Collected and Expenses Paid For the year ended June 30, 2021

Activity		alance <sup>,</sup> 01, 2020	Receipts	Disbursements	Balance June 30, 2021	
Art Club	 \$	1,213			\$ 1,213	
Chamber Singers	Ψ	1,213	-	-	φ	21
Chorus		2,201	-	-		2,201
Class of 2018		2,201		_		2,201
Class of 2019				_		
Class of 2020		9,727	3,500	13,226		1
Class of 2021		18,331	3,019	20,087		1,263
Class of 2022		5,176	3,050	1,079		7,147
Class of 2023		4,979	3,692	2,363		6,308
Class of 2024						
		1,618	7,331	1,736		7,213
Class of 2025		1,978	6,786	4,154		4,610
Class of 2026		88	12,317	3,275		9,130
Colorguard		5,328	2,607	1,094		6,841
Concert Band		160	-	-		160
Drama Club		4,475	-	1 602		4,475
French Club		1,692	-	1,693		(1)
Garden Club		412	138	40		510
Jazz Ensemble		2,888	-	-		2,888
Key Club		1,298	323	510		1,111
Marching Band		3,274	-	-		3,274
Media Club		485	-	-		485
NHS		522	138	201		459
NHJHS		544	121	-		665
Odyssey of the Mind		485	-	-		485
SADD		2,152	-	-		2,152
Safety Patrol		3,943	16	2,359		1,600
Sales Tax		267	1,375	761		881
Spanish Club		2,973	1,825	-		4,798
Student Council		95	232	304		23
TREPS		288	-	-		288
Varsity Club		4,487	453	787		4,153
Yearbook		11,476	4,989	4,142		12,323
Totals	\$	92,576	51,912	57,811	\$	86,677

## **Extra Classroom Activity Funds Note to the Financial Statement**

#### Note 1 ACCOUNTING POLICY

The transactions of the Extraclassroom Activity Funds are not considered part of the reporting entity of the Laurens Central School District. Consequently, such transactions are not included in the financial statements of the School District.

The accounts of the Extraclassroom Activity Fund of the Laurens Central School District are maintained on a cash basis, and the statement of cash receipts, disbursements and transfers reflects only cash received, disbursed, and transferred between funds. Therefore, receivables and payables, inventories, long-lived assets, and accrued income and expenses, which would be recognized under generally accepted accounting principles, and which may be material in amount, are not recognized in the accompanying financial statement.